
SANITATION MARKETERS HANDBOOK



UP-SCALING BASIC SANITATION FOR THE URBAN POOR (UBSUP)

INTRODUCTION TO THE SOCIAL ANIMATORS HANDBOOK

This Handbook was prepared for the SafiSan Social Animators. It consists of 3 different parts:

- \Rightarrow PART 1: Social Marketing TOOLBOX
- Social Marketing of SafiSan Toilets \Rightarrow PART 2:
- Guidelines for the Social Animator ⇒ PART 3:

This handbook also has a number of Appendices:

- \Rightarrow Appendix 1: A section from the Constitution of Kenya
- A section from the Vision 2030 strategy \Rightarrow Appendix 2:
- \Rightarrow Appendix 3: A section from the Public Health Act
- Relevant definitions (including descriptions of common water-related diseases) \Rightarrow Appendix 4:

This handbook also contains a list of relevant publications and a list of abbreviations

This handbook serves 3 main purposes:

- 1. It contains the key social marketing messages
- 2. It helps Social Animators to carry out their duties according to expectations
- 3. It is used as a training manual during the Social Animators training programme





Working as a Social Animator: Key Social Marketing Activities

As a Social Animator you are, together with others, responsible for the proper organisation and implementation of the following key awareness and social marketing activities:

- 1. Community awareness creation and mobilisation
- 2. Public meetings (barazas) and Baraza Shows
- 3. Involving local opinion leaders
- 4. SafiSan Mini Fairs
- 5. Household and plot-level social marketing sessions
- 6. Data collection and data transfer to the Water Service Provider (WSP)

As a Social Animator you are expected to promote the UBSUP programme (SafiSan project) and to sell its products.







• TABLE OF CONTENTS

INTRODUCTION TO THE SOCIAL ANIMATORS HANDBOOK	
Working as a Social Animator: Key Social Marketing Activities	II
PART 1: THE SOCIAL MARKETING TOOLBOX	1
TOOL 1: Target groups	2
TOOL 2: Marketing SafiSan toilets: Key messages	3
TOOL 3: Introducing the SafiSan Programme	
TOOL 4: Importance of having access to improved sanitation	5
TOOL 5: The (health) impact of (poor) sanitation	6
TOOL 6a: Sanitation is a Human Right!	7
TOOL 6b: Convincing landlords & tenants: Sanitation is a Human Right!	8
TOOL 7: The current sanitation situation (within the yard)	9
TOOL 8: What does the SafiSan toilet offer? (<i>main advantages?</i>)	
TOOL 9: The SafiSan toilet itself is a better solution for every yard	
TOOL 10: Using the SafiSan toilet has its advantages	12
TOOL 11: What about maintenance and repair?	13
TOOL 12: SafiSan toilets; Tips, do's & don'ts	14
TOOL 13: Using the scale models	
TOOL 14a: The SafiSan brochure & flyer	16
TOOL 14b: How to get a SafiSan Toilet (procedure & duration)	
TOOL 15a: The advantages of the SafiSan toilet (UDDT)	18
TOOL 15b: How to empty your (UDDT)	19
TOOL 15c: The advantages of the SafiSan toilet (Flush toilet)	
TOOL 15d: How and why your toilet should be clean (flush toilet)	21
TOOL 15e: Rehabilitate your toilet the SafiSan way	22
TOOL 16a: Marketing the SafiSan toilets	23
TOOL 16b: Other improved toilets promoted by the SafiSan Programme	24
TOOL 16c: The SafiSan Programme and the sanitation value chain	25
TOOL 17: The yard visit	26







TABLE OF CONTENTS

PART 2: SOCIAL MARKETING OF SAFISAN TOILETS	
1. COMMUNITY MOBILISATION	
No. 1: What is community mobilisation?	
No. 2a: SafiSan's community mobilisation & sensitisation activities	
No. 2b: SafiSan's community mobilisation activities	
No. 3: Objectives of the SafiSan community mobilisation activities?	
No. 4: Organisation of Community Mobilisation: Important Activities	
2. SOCIAL MARKETING SESSIONS at PLOT & HOUSEHOLD LEVEL	
No. 1: Planning your visiting programme & schedule	
No. 2: SafiSan dress code	
No. 3a: Making appointments (1)	
No. 3b: Making appointments (2)	
No. 4: Duration of SafiSan marketing sessions	
No. 5: Planning your day	
No. 6: The work schedule of a Social Animator	
No. 7: Following your visiting schedule	
No. 8a: Being efficient, being effective means being on time	
No. 8b: Working mornings, evenings & weekends	
No. 9: Preparing your household & plot-level social marketing sessions	
No. 10: Your plot & household visit: Step-by step	
No. 11: Who chairs the social marketing session?	
No. 12: Introducing Yourself and the SafiSan Programme	
No. 13: How to get a SafiSan toilet? (Procedure & duration)	
No. 14: Concluding your visit	
No. 15a: Recording the output of a household & plot visit/session (1)	
No. 15b: Recording the output of a household & plot visit/session (2)	
No. 15c: Recording the output of a household & plot visit/session (3)	
No. 15d: Recording the output of a household & plot visit/session (4)	
No. 16: Data management	
3. THE SAFISAN MINI FAIRS	
No. 1: What are SafiSan Mini Fairs?	
No. 2: Objectives of the SafiSan Mini Fairs	
No. 3a: Organisation of the SafiSan Mini Fairs (1)	58

NO. 5a.	
No. 3b:	Organisation of the SafiSan Mini Fairs (2)





TABLE OF CONTENTS 0

4 BARAZAS AND BARAZA SHOWS	
No. 1: SafiSan Baraza Shows: Description and key objectives	61
No. 2: Main Objectives of the Baraza Shows	
No. 3a: Organisation of the SafiSan Barazas and Baraza Shows(1)	
No. 3b: Organisation of SafiSan Baraza Shows	
No. 4: Example of a Baraza Show Programme	
No. 5a: Roles of the Social Animators (1)	
No. 5b: Roles of the Social Animators (2)	
5. INVOLVING OPINION LEADERS	
No. 1: Why the SafiSan Programme is involving local opinion leaders?	
No. 2: Role opinion leaders can play within SafiSan	
No. 3: Activities that benefit from the contribution made by opinion leaders	71
6. MASS MEDIA ANNOUNCEMENTS	
No. 1: Why the SafiSan Programme is using the mass media?	
No. 2: Objectives of the mass media announcements	74
No. 3: Organisation of the mass media announcements	
No. 4: Using mass media announcements at area level	





TABLE OF CONTENTS

0


PART 3: GUIDELINES FOR THE SOCIAL ANIMATOR	77
PART 3: GUIDELINES FOR THE SOCIAL ANIMATOR No. 1: The SafiSan Programme	78
No. 2: The SafiSan Programme: Stakeholders, their roles and responsibilities	79
No. 3: Key objectives of the SafiSan Programme	80
No. 4: What is social marketing?	81
No. 5: The 6 key social marketing messages	
No. 6a: What are we marketing?	83
No. 7a: Target groups (1)	
No. 7b: Target groups (2)	85
No. 8: Social marketing techniques, activities & locations	
No. 9a: Awareness creation & social marketing within SafiSan projects	
No. 9b: Awareness creation & social marketing within SafiSan projects	
No. 9c: Awareness creation & social marketing within SafiSan projects	
No. 9d: Awareness creation & social marketing within SafiSan projects	
No. 10a: SafiSan Programme for awareness and social marketing activities (1)	
No. 10b: SafiSan Programme for awareness and social marketing activities (2)	
No. 11: Key roles of the Social Animators	93
No. 12a: Main activities of the Social Animators (1)	94
No. 12b: Main activities of the Social Animators (2)	
No. 12c: Other activities performed by the Social Animators	
List of Acronyms	97
References	
Appendices	
Appendix 1: THE CONSTITUTION OF KENYA & SANITATION	100
Appendix 2: KENYA VISION 2030 & SANITATION	
Appendix 3: A RELEVANT SECTION FROM THE PUBLIC HEALTH ACT	
Appendix 4: RELEVANT DEFINITIONS	103







THE SOCIAL MARKETING TOOLBOX







TOOL 1: T	arget groups
Guideline	When designing messages and marketing or sensitisation programmes it is important to <u>segment th</u> <u>target audience</u>
	Men, women, the elderly, teenagers, vandals, landlords and tenants may respond differently to particular approaches. Boffin rightly argues that <u>there is no such thing as selling to the general public</u> , no even when it comes to water or sanitation (Boffin 2001: 58)
	Specific methods and techniques should, therefore, be chosen or developed for specific audiences groups or categories - within the low income urban areas
	In order to reach all members of the overall target audience (population) the social marketing mix wi include activities which have been designed to reach specific categories within the target audience categories such as women, Muslim women, the youth, etc.
0	
(WE ARE A DIGITAL GENERATION. WE WANT DIGITAL TOILETS!
N.	
- AND	CORNE AND






STF/GIZ/UBSUP



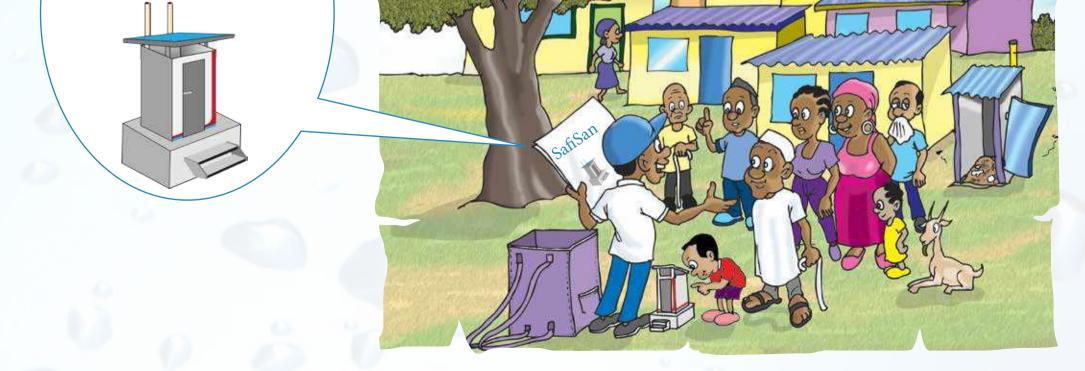
TOOL 2:	Marketing SafiSan toilets: Key messages	
Guideline	What are the six (6) key messages, you as a Social Animator, should communicate to your target audience:	
	1. Access to adequate sanitation is a human right	
	2. The benefits of improved sanitation	
	3. The advantages of the SafiSan toilets	
	4. The importance of decentralised treatment (if applicable)	
	5. The importance of hand washing especially after visiting the toilets to kill germs and reduce the risk of diseases	
	6. The importance of keeping toilets clean and in good condition	
	In this handbook these key messages are discussed in detail	






TOOL 3: Introducing the SafiSan Programme		
No.	What is the SafiSan Programme?	Explanation:
1	What does SafiSan mean?	Safe sanitation
2	Is SafiSan only implemented in this area or town?	The answer is <u>no</u> >> SafiSan is a national programme
3	Who are implementing SafiSan?	 ⇒ The Water Services Trust Fund (WSTF) is supporting the WSPs ⇒ The WSPs are implementing the programme ⇒ The WSTF is enabling WSPs to extend their services to the urban low income areas ⇒ The Ministry of Water and Irrigation is the parent ministry of the WSTF
4	Who are supporting the SafiSan Programme?	The SafiSan Programme is supported by (1) the Government of Kenya by (2) the German Development Bank (KfW) and by (3) the Bill & Me- linda Gates Foundation (BMGF)
5	What are the main objectives of the SafiSan Programme?	 ⇒ To improve access to better & affordable sanitation. In other words, to ensure that more urban residents have better toilets ⇒ By improving sanitation the SafiSan Programme will contribute to better public health
6	Please explain that you have cop- ies of the SafiSan brochure	Make copies available to your respondents but make sure you keep enough copies for your subsequent visits

THE SAFISAN



4








TOOL 4: Importance of having access to improved sanitation		
No.	Sanitation in Kenya	Explanation:
1	Sanitation in urban Kenya	 ⇒ 53% of the population of the urban low income areas do not have access to adequate sanitation (Source: MajiData)^(*) ⇒ Many families have to share very poorly constructed and dirty toilets
2	Sanitation and public health	 ⇒ Poor sanitation is one of the most important health hazards ⇒ Poor sanitation is a main cause of infant mortality ⇒ Better toilets mean better health and spending less money on medication & clinic bills
3	Sanitation is a human right	Every Kenyan has the right to adequate sanitation >> good toilets
4	The right to adequate sanitation is mentioned in the new <u>Constitu-</u> <u>tion</u> (Appendix 1)	Every Kenyan has the right to adequate sanitation >> good toilets
5	The right to adequate sanitation is mentioned in the <u>Vision 2030</u> strategy (Appendix 2)	Every Kenyan has the right to adequate sanitation >> good toilets

*): MajiData is the urban areas website of the WSTF (www.majidata.go.ke)



Social Animators Handbook



VSTF/GIZ/UBSUP



Facts	TEN (10) facts you need to know about sanitation:
	1. The lack of <u>clean water</u> and <u>poor and dirty toilets</u> causes the spread of diseases
	2. One of the most important diseases that are related to poor and dirty toilets is <u>diarrhoea</u>
	3. In Kenya (in 2010) approximately 11,000 children died of diarrhoea (30 children every day) ¹
	4. 53% of the population of the urban low income areas in Kenya do not have access to adequate sanitation (Source: MajiData)
	5. Most of the affected are the very young children <u>below the age of five</u>
	6. Poor and dirty toilets also cause other diseases such as <u>cholera</u> , <u>dysentery</u> , <u>typhoid</u> , and <u>hepatiti</u> A. ² (see Appendix 4)
	7. Good & clean toilets are very important in order to keep good health
	8. Using safe water and good hygiene - hand washing - are also essential to good health
	9. Many studies show that good & clean toilets reduce the number of deaths caused by diarrhoes and other diseases
	10. Good sanitation encourages children to go to school, particularly girls

Source: WHO, World Health Statistics 2012, page 68. Source: WHO, 10 facts on sanitation (http://www.who.int/features/factfiles/sanitation/en/

> SINCE THAT TOILET WAS BROUGHT, WE HARDLY GET PATIENTS WHO ARE SUFFERING FROM CHOLERA

CLINIC



TOILET

T



TOOL 6a: Sanitation is a Human Right!		
Constitution The Constitution of Kenya states that: "Every person has the right to accessible and adequate ing, and to reasonable standards of sanitation (Chapter 4 – The Bill of Rights, Part 1, Section (see also Appendix: 1)		
	What does this mean?	
	1. Landlords and landladies have the obligation to provide good sanitation - good and clean toilets - to their tenants	
	Owners and users of toilets have the obligation to keep the toilets clean and in good condi- tion	
	Please make sure that you describe in a convincing and enthusiastic way all the <u>advantages</u> of the	
	SafiSan Toilets!!	







TOOL 6b: Convincing landlords & tenants: Sanitation is a Human Right!		
-Constitution	Please make sure that you describe in a convincing and enthusiastic way all the <u>advan-</u>	
-Vision 2030	tages of the SafiSan Toilets	
-Public Health Act	Also point out that landlords and landladies have certain obligations towards their ten- ants	
	Please pay extra attention to landlords and tenants by pointing out that:	
	Under the new Constitution <u>sanitation is a human right</u> ! (show the page from the new Constitution in Appendix 1)	
	⇒ Improving sanitation for all is part of Vision 2030 (see Appendix 2)	
	⇒ According to the Public Health Act (see Appendix 3)	
	If applicable: refer to local by-laws that contains requirements and procedures re- lating to sanitation standards & requirements	
	Investing in better sanitation (i.e. better toilets) is becoming a trend. Also point out to land- lords & landladies that investing in a SafiSan Toilet:	
	⇒ Will earn them the respect of their tenants and others	
	Will make it easier to collect monthly rents as tenants appreciate a caring landlord/ landlady and a higher service level	
	It's all about healthier people. Investing in better sanitation is investing in better health!!	







No.	Current sanitation situation within the yard	Remarks:
1	 ASK: ⇒ How is the current sanitation situation within your yard? ⇒ Which type of toilet(s) is (are) found within the yard? ⇒ Is the number of toilets sufficient? ⇒ Are you happy with the toilet(s) you are using? ⇒ What are the main <u>advantages</u> of your toilet(s)? ⇒ What are the main <u>disadvantages</u> of your toilet(s)? 	 ⇒ Perhaps you can visit the toilet together ⇒ You may wish to record some of the answers given by your customers
	ASK: <u>Your toilets</u> : • Are they clean?	The purpose of these questions is to create <u>aware</u> <u>ness</u> among the people living on the plot with regar to the <u>current sanitation (toilet) situation</u> and, possible, trigger discussions among your potentia customers
2	 Can they be kept clean easily? Do they have a bad smell? Are they safe? Do they offer enough privacy? Do you think you need (a) better toilet(s)? If yes (see previous question), why? 	







τοοι	TOOL 8: What does the SafiSan toilet offer? (<i>main advantages</i>)		
No.	What a good toilet offers	Explanation:	
1	What does the SafiSan toilet offer?	 ⇒ A better user-experience (user-friendly and more comfortable) ⇒ A clean and healthier environment ⇒ More privacy ⇒ No bad smell ⇒ Enough light ⇒ No disease spreading flies and other insects 	
2	What does the SafiSan toilet offer?	 In Using better toilets mean reducing the risk of contracting a large number of water and sanitation-related diseases such as: ⇒ Diarrhoea, typhoid fever and cholera ⇒ Skin diseases and worm infections 	
3 toilet offer? can be reused in the environment 3 ⇒ The content of the UDDT vault gradually becomes do vault (chamber) can be emptied easily ⇒ There is no need to build a new pit every time the toil		 ⇒ The content of the UDDT vault gradually becomes dry and, therefore, the vault (chamber) can be emptied easily ⇒ There is no need to build a new pit every time the toilet is full ⇒ The SafiSan UDDT toilet is the answer for areas with a very <u>high water table</u> 	
4	What does a good toi- let offer?	Having a beautiful & clean toilet in your yard earns you the respect of your tenants, your neighbours, your relatives and others	










No.	What are the Advantages of the SafiSan Toilet?	Additional information	
1	An affordable toilet because of a cost effective design and a subsidy	The cost depends on the type of toilet constructed	
2	Has no pit; a solution for areas with collapsible soils, high water table & hard surfaces	(e.g. rocky soils): UDDT toilets	
3	No need of digging a pit every time the toilet is full	The UDDT toilet has 2 vaults. The flush toilets have septic tanks or connections to the sewer	
4	Space efficient. Economical use of land	A good solution for "crowded" yards plots	
5	No environmental or health hazard. A SafiSan Toilet can be placed near the well	Minimal groundwater contamination	
6a	Easy & quick assembly	Prefabricated toilets only	
6b	Can be built in 3 weeks	Insitu toilet only	
7	Multiple units can be placed next to each other (space efficient)	One unit can be used by a 10 persons (max.)	
8	No need to construct new latrine when old is full, you only need to empty it!	Either by an exhauster or sanitation teams	
9	Easy to empty & safe disposable waste	Waste can be used as fertiliser or compost once treated	
10	Safe and offers privacy	The toilet has a strong & lockable door	
11	Equipped with a hand washing facility	A requirement for PCI payment	
12	Easy to keep clean & maintain	The toilet comes with a laminated manua	
13	Beautiful & cool	See the pictures!	
14	Strong & durable	Using only the best materials	
15	Termite proof	Termite proof: One of the design criteria	
16	SafiSan Toilets have been designed with everybody in mind; the elderly, adults, childre	n, Muslims, Christians, women, men, etc.	

1): The price does not consider the PCI. The customer, therefore, pays less

RIGHT OUTSIDE MY





TOOL 10: Using the SafiSan toilet has its advantages		
No.	What are the Advantages of the SafiSan Toilet? Additional information	
1	It's a better and cleaner toilet for better health	Poor sanitation is a proven health risk
2	No bad smell Provided the toilet is used and cleaned proper	
3	Enough light Enough light: one of the design criteria	
4	4 User-friendly (easy to use and safe) Designed by experts together with cust	
5	Once you know how to use it it's really easy	The toilet comes with a laminated manual
6	Easy to keep clean The toilet comes with a laminated manual	
7	Equipped with a hand washing facility A requirement before PCI is paid out!	
8	SafiSan Toilets have been designed with everybody in mind ; the elderly, adults, children, Muslims, Christians, women, men, etc.	
9	SafiSan Toilets: Special adaptations can be made for the physically challenged	
10	Sanitation is a human right! (see Appendices 1& 2)	






VSTF/GIZ/UBSUP



What are the Advantages of the SafiSan Toilet?	Additional information
Easy to maintain	The toilet comes with a laminated manual
Easy to empty	Emptying: done preferably by a trained emptier
Waste is dry, safe and easy to handle	Treated waste can be used as fertiliser or compost
Dry waste can be collected by a Sanitation Team for further treatment	If applicable
No environmental hazard . A SafiSan Toilet can be placed near the well	Minimal ground water contamination)
Waste can be used as fertiliser or compost	If applicable
Termite proof	Termite proof: One of the design criteria
Strong & durable And, therefore, no need for frequent repairs	Only the best materials are used
There are qualified artisans who can carry out repairs	Trained by the SafiSan Programme
But the toilet has a simple design and most repair works can be done by you	
	Easy to maintain Easy to empty Waste is dry, safe and easy to handle Dry waste can be collected by a Sanitation Team for further treatment No environmental hazard. A SafiSan Toilet can be placed near the well Waste can be used as fertiliser or compost Termite proof Strong & durable And, therefore, no need for frequent repairs There are qualified artisans who can carry out repairs But the toilet has a simple design and most repair works can be








TOOL 12: SafiSan toilets; Tips, do's & don'ts				
No.	What are the Do's and Don'ts of the SafiSan Toilet?	Additional information		
1	A toilet should be cleaned at least once a day	The toilet comes with a laminated user manual		
2	A SafiSan unit should not be used by more than 10 per- sons Otherwise the vault/ septic tank fills up faster the requiring frequent emptying			
3	A UDDT vault fills up in approximately 6 months	Provided the toilet is not used by more than 10 persons		
4	Preferably a toilet should be emptied by a Sanitation Team After having rested, the vault should be emptied			
5	Always wash your hands after using the toilet!!! Hand washing prevents diseases and illnesses			
6	If the toilet needs to be repaired, please have it repaired	The toilet is your property, your responsibility		
7	SafiSan Toilets have been designed with everybody in min	d; users, owners and emptiers		







No.	Using the SafiSan scale model:		
1	When to use it	 ⇒ Use the scale model after you have mentioned and shown the various types of SafiSan toilets ⇒ Ask the participants if you can use a table to assemble the SafiSan toilet scale model ⇒ Explain why you want to show a scale model of the SafiSan toilet 	
2	How to use it	 ⇒ Ensure before the visit that your scale model is complete and in good order (clean, etc.) ⇒ Make sure you assemble your scale model on a stable surface and ensure that it is very visible ⇒ Take your time to assemble your scale model so you have time to explain the key features of the toilet ⇒ Once you have assembled the scale model make sure you turn it around (360 degrees) so ever body can see every side of the toilet 	
3	What to tell	 ⇒ Take your time to explain in detail the various features of the toilet ⇒ Explain how the toilet has to be <u>used</u> ⇒ Explain how the toilet has to be <u>maintained</u> ⇒ Explain how the toilet has to be <u>emptied</u> ⇒ If necessary you have to open the toilet so people can look inside ⇒ Give your hosts the opportunity to ask questions and take your time to answer each question 	
4	Remarks		






VSTF/GIZ/UBSUP



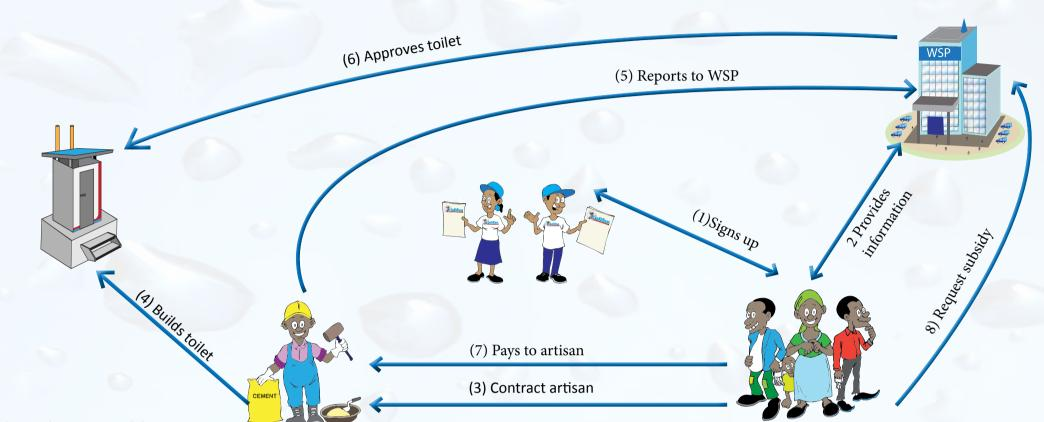
TOOL 14a: Th	TOOL 14a: The SafiSan brochure & flyer		
SafiSan Brochure Please use the SafiSan brochure and flyer during your social marketing sessions			
& ⇒ Only give them out to persons who show a genuine interest in the SafiSan Programme and			
Flyer → Always make sure you carry sufficient copies!!			





No. 14b: How to get a SafiSan Toilet (procedure & duration)

The figure below shows the general procedure that has to be followed to obtain a SafiSan toilet



So how does it work?

The table below shows the various steps that have to be followed by the social animator, the customer, the local artisan and the Water Service Provider (Water Company) to obtain SafiSan toilet

No.	Step:	
1	The (new) customer registers for a SafiSan toilet with the Sanitation Marketer (Social Animator) or with the Water Service Provider (water company). This is done by filling in the information in the SafisApp	
2	The customers receives the following information from the Social Animator of the water company:	
	a. A list with licensed local artisans or contractors and their contact details	
	b. A brochure on the toilet (<u>specifying the suggested selling price of the toilet</u> , materials used, prefabrication of construction on site, main advantages disadvantages, emptying and treatment)	
	c. A list with licensed emptiers and their contact details	
3	The customer contacts the artisan or contractor. The customer is expected to negotiate the following with the local artisan or contractor:	
	a. The <u>price</u> of the toilet (based on the recommended selling price)	
	b. The payment modalities (at once or in instalments)	
c. The site and its accessibility		
	d. The starting date of the construction works	

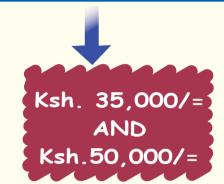
e. The duration of the construction works

4	The local artisan or contractor builds or assembles the toilet	
	NOTE: The local artisan/contractor also ensures that all manuals are transferred to the customers	
5	When the construction or assembly is complete the local artisan or contractor reports his work to the water company	
6	A staff member of the water company inspects the toilet and only approves it if it meets the required quality standard. Both the artisan/contractor and the customer receive a copy of the signed checklist/toilet certificate	
7	The customer can now pay the local artisan or contractor (the final payment)	
8	The landlord/landlady can now request for the payment of the PCI from the water company	
9	The water company, after verification, pays the PCI to the landlord/landlady	

17







You Get A Post Construction Incentive of



URINE DIVERTING DRY TOILET (UDDT)

ADVANTAGES OF THE UDDT

- 1. Durable and strong
- 2. Safe to use
- 3. Termite proof
- 4. The toilet is beautiful
- 5. Provides sufficient privacy
- 6. Good ventilation (fresh air) and therefore, no bad smells!
- 7. Easy to keep clean
- 8. Little maintenance needed
- 9. All construction materials are readily and locally available
- 10. Easy to construct



With a mabati super structure and a concrete sub-structure With a mabati super structure and concrete under ground sub-structure With a stone super structure and substructure



Social Animators Handbook



WSTF/GIZ/UBSUP



EMPTYING YOUR UDDT/DRY TOILET

- Once your vault is full please cover it to compost for a minimum period of 6 months
- No one should use the full vault during the treatment period
- Trained registered emptiers/Sanitation Teams will empty your UDDT/ dry toilet
- A list of all registered and trained SafiSan Sanitation Teams will be provided to you by your Water Service Provider
- Price of emptying will vary according to how well the UDDT/dry toilet has been used by you
- The Sanitation Teams are provided with protective equipment and transportation carts (SaniGo) for the emptying of your toilet

Please ensure that you don't dump solid waste such as diapers and plastics in the toilet!!

Any questions?

Please contact your Water Service Provider company



Social Animators Handbook



WSTF/GIZ/UBSUP



SafiSan Flush Toilet



ADVANTAGES OF THE FLUSH TOILET

TAUSI

TOILET

- 1. An affordable toilet..... because of a cost effective design and a Post Construction Incentive (Ksh 20,000)
- 2. Doesn't smell
- 3. No environmental or health hazard. A SafiSan flush toilet can be placed near the well
- 4. Space efficient and economical use of land. Multiple units can be placed next to each other
- 5. No need to construct new latrine when the septic/ conservancy tank is full. You only empty the septic tank/ conservancy tank
- 6. Safe to use and offers privacy
- 7. Easy to keep clean and maintain
- 8. Strong and durable and..... termite proof
- 9. Less risk of dumping of unsafe waste into the environment
- 10. The toilet floor slab is not high so it can easily be used by the elderly, persons with disabilities or children
 - Beautiful and cool

11.



USING THE TOILET SHOULD BE A PLEASANT EXPERIENCE!

USING THE TOILET SHOULD NOT MAKE YOU AND YOUR FAMILY SICK!

What can you do?

keep your toilet clean!

- Why? A dirty toilet can make you sick with diseases like diarrhoea!
- How? Clean your toilet using (tissue) paper, ashes or a brush
- When? Before and after every use
- Who? All users of your toilet should keep the toilet clean
- Let's Make sure to leave Your toilet cleaner than you found it!

Clean your toilet every day!

- Why A clean toilet keeps you and your family healthier
- How Clean your toilet with water, a brush, ashes or a detergent
- When? Once a day. It only takes less than 5 minutes!
- Who? That is up to the users. As long as some people are responsible

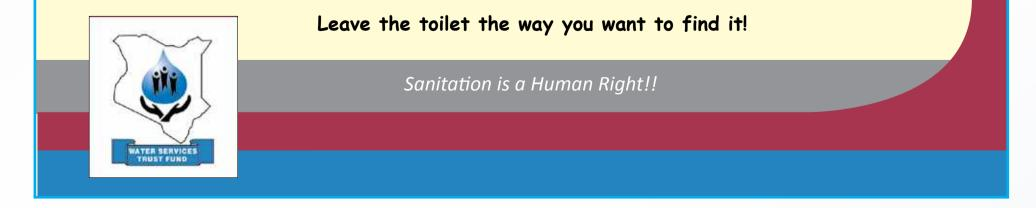
How much does it cost?

A durable toilet brush costs KSh 250

A bottle of detergent that lasts 2 months costs KSh 200



Gentlemen, if you need to stand, please aim! Yes you can! If someone messes the toilet...Please tell him or her Make sure you clean the toilet brush using JIK or a detergent Check the toilet after your child has used it







REHABILITATE YOUR TOILET!

TOILET "A" BEFORE REHABILITATION



TOILET "B" BEFORE REHABILITATION



IS THIS YOUR TOILET?







Sanitation is a Human Right!!

Social Animators Handbook



WSTF/GIZ/UBSUP



то	TOOL 16a: Marketing the SafiSan toilets				
Guideline		The SafiSan Programme puts much emphasis on the promotion of improved toilets. What is the area of focus for the programme?			
No.	SafiSan Activity		Remarks		
1		a set of improved and affordable dand insitu) toilets	Designed together with users		
2	Promotion of improved toilets		On-going social marketing		
3	PCI for impro	ved toilets	KSh 20,000 per toilet for every new toilet constructed and Ksh 15,000 for every pre-fabricated toilet		
4	-	censing of local artisans enabling truct and assemble toilets	To ensure good quality toilets		
5	Training and licensing of Sanitation Teams		To ensure emptying is done well		
6	Training of ex	hauster operators	To ensure emptying is done well		
7	Sensitization on the use of the DTF		To create awareness		





STF/GIZ/UBSUP



TOOL 16	TOOL 16b: Other improved toilets promoted by the SafiSan Programme				
Guideline	In addition to the toilets that were desi the construction or assembly of a num	designed by the SafiSan team, the programme will give an incentive on number of other types of toilets:			
No.	Improved toilets that can be incentivised by the SafiSan Programme	Remarks			
1		Provided the content of these toilets can be treated in a public health- and			
2	Pour flush toilets linked to a (septic) tank	environment friendly manner			
3	Flush toilets that are connected to an exist- ing sewer	The sewer line must already exist			






STF/GIZ/UBSUP



TOOL 16c: The SafiSan Programme and the sanitation value chain			
Guideline	The SafiSan Programme does not only promote and give an incentive to improved toilets. The programme also aims to improve the transport and treatment of the contents of toilets. In other words, <u>SafiSan considers</u> the entire sanitation value chain. That is why the SafiSan Programme also <u>supports</u> and <u>funds</u> :		
No.	SafiSan facility or activity	Remarks	
1	Decentralised Treatment Facilities (DTF)	 Decentralised treatment is the treatment of the content of various types of toilets within or near the low income area itself. This is done to reduce distances & costs 	
2	Training of operators of DTFs		
3	Licensing of operators of DTFs		
4	The operation of the DTFs		
5	Promotion of using treated waste as soil conditioner or fertiliser		





VSTF/GIZ/UBSUP



TOOL 17:	The yard visit
Guideline	The yard visit is an important part of the social marketing programme. What are the main objectives of the yard visit?
	To look at the current toilet and to convince your hosts that the SafiSan toilet is definitely the better option
	➡ To identify one or more potential sites for the SafiSan toilet
	⇒ To convince the landlord and the tenants that a SafiSan toilet can really be theirs
	How to go about it?
	The yard visit should come at the end of your visit
	⇒ Please make sure that your hosts accompany you during the yard visit
	Although a SafiSan toilet is likely to be better than the toilet people are currently using do not ridicule or insult your hosts. Always be polite and respectful
	What is a good site for a SafiSan toilet?
	All the users should have easy access to the new SafiSan toilet
	⇒ Sanitation Teams should be able to empty the toilet and remove the waste from the property
	Sanitation Teams should be able to park their SaniGo next to the vault door
	⇒ Exhauster operators should be able to access the septic tanks
	A SafiSan toilet does not contaminate groundwater so it can be placed near a well but there should be a distance between the well and the toilet of at least 10 metres
	A SafiSan toilet can also be near a kitchen but the distance between the toilet and the kitchen should be at least 3 metres



ALTHOUGH A SAFISAN TOILET IS LIKELY TO BE BETTER THAN THE TOI-LET PEOPLE ARE CUR-RENTLY USING, DO NOT RIDICULE OR INSULT YOUR HOSTS. ALWAYS BE POLITE AND RE-SPECTFUL


Social Animators Handbook



STF/GIZ/UBSUP



SOCIAL MARKETING OF SAFISAN TOILETS




Social Animators Handbook

a7 WSTF



1. Community mobilisation









No. 1: What is community mobilisation?			
Community Mobilisation		Implications for SafiSan:	
Definition	Community mobilization is a capacity- building process through which commu- nity individuals, groups, or organizations plan, carry out , and evaluate activities on a <u>participatory and sustained basis</u> to im- prove their health and other needs, either on their own initiative or stimulated by others (Source: Wikipedia, search; "community	 ⇒ The success of a project or programme depends on the <u>knowledge</u> community members have (e.g. with regard to hygiene practices) and on their demand (for toilets) ⇒ There is need to ensure that all community-level activities (e.g. <i>barazas</i>) are adequately prepared and information disseminated on their roles and participation in the SafiSan Programme ⇒ The Social Animator should always remember that for community mobilization to be effective and successful, energy and momentum (e.g. coordination and cooper- 	
	mobilisation")	ation) is key otherwise <u>people's morale</u> & participation will decline as time goes on	






VSTF/GIZ/UBSUP



In ord	der to organise co	mmunity mobilisation in a systematic way the following STEPS are important:
1	Planning for community mobilisation	 Ensure that all the relevant stakeholders are informed and mobilised to inform the residents about planned activities (<i>barazas</i>, meetings, social marketing sessions) to promote: ⇒ (1) Improved Sanitation (the SafiSan toilet and facilities for improved treatment of sludge) ⇒ (2) Good hand washing practices
2	(1) Raising awareness &	The SafiSan project should undertake a community assessment (prepare an <u>Area Based Advice</u>) that wi help determine the <u>organisations</u> and <u>individuals</u> that should be contacted <u>and the best social marketing</u> <u>activities to be used</u> . The awareness & social marketing approach includes:
	(2) Selling toi- lets	Interpersonal communication training: Strengthening the ability of fieldworkers belonging to CBOs FBOs and NGOs (e.g. animators) to reach potential customers (landlords & household owners) fo improved toilets and to sensitise ALL residents on the importance of hand washing and good hygiene
		Mass media: Use existing media houses (Kameme, Inooro, Citizen) and others to inform and strength en stakeholders (WSP, CBOs, FBOs, churches, landlords & household owners) and to create & in crease the demand for the SafiSan toilets
		Print media: Promotion and dissemination of a clearly defined SafiSan Programme to create aware ness (e.g. using billboards, posters, brochures, manuals, programme guidelines and other learning materials) with regard to the SafiSan Programme
		Community-based media: Use local-level media (e.g. public address systems) and employ tradition al, community-based entertainment artists (e.g. popular folk singers and dramatists) and use their talents to create awareness on the SafiSan Programme and to generate & increase the sale of the SafiSan toilets
		Opinion leaders/partners: Approaching community leaders representing different interest group & organisations (Schools, churches, mosques, youth groups, women groups, landlords associations etc.) is important if we want to create awareness on the SafiSan Programme and if we want to se SafiSan toilets (see next page >>

AS YOUR KIND AND UNDERSTANDING LANDLORD, I HAVE WITH ME, MY FRIENDS FROM THE SAFISAN PROGRAMME WHO WILL INTRODUCE TO YOU AN IDEAL TYPE OF TOILET. SO LETS WELCOME THEM

OHH NO, I ONLY HAVE A BALANCE OF TEN SHILLINGS AND MY HOUSE IS LOCKED????




RENT



N	No. 2b: SafiSan's community mobilisation activities				
In	order to organise	community mobilisation in a systematic way the following STEPS are important:			
3	Working with local groups & organisations	 The Social Animator should establish a working relationship with area residents and local institutions to support the objectives of the SafiSan Programme. Such local partners include: ⇒ The Chief's office ⇒ Community-based organisations (CBOs & NGOs) ⇒ Local churches ⇒ Schools 			
		 ⇒ Women groups ⇒ Youth groups ⇒ Local health centres (clinics, hospitals) ⇒ The Public Health Officer (PHO) ⇒ Community Health Extension Workers (CHEWS) 			
4	Area assess- ment	 ⇒ The Social Animators should familiarise themselves with their areas of operation, for example, through transect walks and interviews with residents, local elders and opinion leaders ⇒ This is important in order to achieve a better understanding of area institutions ⇒ This approach will also guide the identification and selection of good locations to hold mini fairs ⇒ If a <i>baraza</i> needs to be organised the Area Chief can assist in finding the appropriate locations 			
5	Monitoring mobilisation activities	Monitoring the impact of mobilisation activities is an important responsibility of the Social Animator. How resi- dents respond in terms of the number of applications for new toilets will tell the overall success of the approach. If the approach is not successful, it has to be adapted or changed			





HOW TO WASH YOUR HANDS

63



No. 3: Objectives of the SafiSan community mobilisation activities?


No.	Objectives	Explanation: Using behaviour change communication (BCC) strategies to reach SafiSan target audience and create demand for the SafiSan toilets and to promote good hand washing and hygiene practices	
	 Key objectives: (1) <u>Creating demand for improved sanitation</u> (2) <u>Promoting good hand washing & hygiene practices</u> 		
	These key objectives can be achieved by:		
1	Addressing the underlying causes of poor sanita- tion: lack of <u>knowledge</u> , <u>attitude</u> towards sani- tation issues, poor sanitation <u>practices</u> (KAP)	 Ensure that barriers to improved sanitation and good hygiene & hand washing practices are identified & addressed through appropriate communication strategies (e.g. radio, posters, bill boards) Ensure that residents understand and see the importance of improved sanitation, good hygiene and hand washing practices 	
2	Strengthening community involvement and local partnership in adopting and implementing locally relevant sanitation technologies (toilets and decen- tralised treatment facilities) and enhance the pro- motion of the SafiSan toilets	Ensure that the community is adequately involved in the implementation of the SafiSan Programme through information distribution and establish- ment of area and town/city-based Project Task Teams	
3	Increasing access to improved sanitation through awareness creation on existing SafiSan toilets	Informing the residents (landlords, tenants and the general public) on where and how to obtain a SafiSan toilet through the Water Service Provider, licensed local artisans, etc.	
4	Scaling-up the SafiSan Programme to underserved areas by expanding and promoting the use of Saf- iSan toilets and hand washing practices	To increase sanitation coverage and good hand washing practices through sustainable communication and engagement with the target beneficiaries (landlords & household owners)	








No.	Objectives	Explanation:		
1	Knowing your target com- munity	As a Social Animator, you must know as much as possible about the community's social organization, leadership pattern, social orientation, cultures and traditions, health issues, water supply and sanitation service levels, education, languages, political situation and the main problems faced		
		This information can be obtained through formal or informal interviews with members of the community but it is also important to interview the Area Chief, the PHO, etc.		
2	Identifying partners	Identify, through the <u>Project Task Team</u> , other community- and (professional) networks (e.g. churches, mosques , schools, CBOs and NGOs) that can participate in the <u>up-scaling of improved sanitation</u> and the <u>promotion of good hand washing practices</u>		
3	Developing a <u>work plan</u>	Develop a <u>work plan</u> based on an area(s) need assessment carried. The work plan should in- clude specific steps (activities), a timeline &a list of required resources & inputs		
4Organising a Project Task Team planning meetingInvite all task team members and other stakeholders to a plan		Invite all task team members and other stakeholders to a planning meeting		
5	Preparing and training re- spective interest groups (stakeholders)	Prepare and train respective interest groups such as the community- and faith-based organisations, youth groups, women groups, landlords associations, the PHOs, The county government, church leaders and heads of schools		
		Stakeholders can become advocates or volunteer agents for the SafiSan Programme fo- cusing on improved sanitation and good hand washing & hygiene practices		
		The SafiSan Programme should develop an on-going and sustainable dialogue about the SafiSan Programme with other key stakeholders and partners		
6	Public announcements (e.g. using a megaphone)	The public announcement should have key messages such as the attributes of the SafiSan toi- let that will solve sanitation challenges in the area and the upcoming <i>baraza's</i> venue and time		
7	Develop background ma- terials for stakeholders	Develop background materials on the SafiSan Programme for local stakeholders such as the PHO and the Chief (e.g. a script for the <i>baraza</i>)		







2. Social marketing sessions at plot & household level







No. 1: Planning your visiting programme & schedule

Gettir	Getting Ready			
No.	Step-by step	Explanation:		
1	Preparing your Tool Box	Make sure you have all you need to do your work properly		
2	Getting your dress code right	 ⇒ Make sure that you show respect to the people you visit, through your behaviour but also through the way you are dressed ⇒ Also make sure that you carry the SafiSan branding materials 		
3 Make sure you are ALWAYS ON TIME!!! This is very important. Why should people wait for you? After all its to sell an improved toilet to your hosts		This is very important. Why should people wait for you? After all its you who wants to sell an improved toilet to your hosts		
4	Always keep in mind that the custom- er always comes first!!	 ⇒ Be in a good mood, polite and friendly ⇒ Monday is not good for me. Make sure you are customer-focussed 		





Dress		Description		
1	Clothes	 ⇒ You should wear clothes that you are comfortable with (i.e. have comfortable pants or trousers for easy manoeuvring) ⇒ Make sure the clothes are neat as this brings out a good first impression ⇒ A SafiSan labelled t-shirt will be provided to assist in advancing identification and marketing Avoid: ⇒ Clothes that are too tight ⇒ Clothes that are revealing as these may be considered inappropriate 		
		➡ Clothes branded with other known products. (e.g. branded t-shirts of other NGO campaigns)		
2	Head gear	Use the SafiSan branded caps issued to you as this will also be a form of marketing Avoid:		
3	Shoes	Closed comfortable shoes are recommended Avoid: ⇒ Open shoes as they may be uncomfortable and you may get injured in the process of doing visits ⇒ High heels as the job entails a lot of movement from place to place		
4	Make-up	Maintain a professional look that is not extravagant Avoid: ⇒ Too much make-up ⇒ Applying too much perfume		

WE DON'T TRUST YOU GUYS, WHO ARE YOU?,

OHH PLEASE! GIVE US A BREAK, WE ARE FROM THE SAFISAN PROGRAMME. WE HAVE COME TO SAVE YOU PEOPLE FROM THAT PATHETIC TOILET YOU HAVE

I DONT LIKE THEIR DRESSING, THEIR LANGUAGE,,,AHHH, I CAN'T TRUST THEM

0 (0



0

ap

B

-

10

God



No.	Making & recording appointments	Explanation:
1	Making appointments and preparing a visiting schedule	Before you visit plots and households for a marketing session, it may be wise to make an appointment first as many people are busy and/or prefer to be visited on the basis of an appointment
2 Be efficient: Make sure you target one (1) low income area at a time		This is more efficient than having to walk from one area to the other
3	Never make appointments for the same time and leave sufficient time between appointments	If your appointment schedule is too tight you can easily end up having problems. If something goes wrong with one appointment all subsequent appointments will go wrong as well
4 When making an appointment try to motivate your respondents to partic- ipate in the planned marketing session		Tell the residents of the plot or the members of the household that it is important that as many people as possible take part in the planned marketing session
5	Record all your appointments care- fully in your appointment book	Record: names, telephone numbers, location, date, hour and any other infor- mation you may need for a successful marketing visit (see next page)





No. 3b: Making appointments (2)

Advantages of making an appointment

Instead of just trying your luck by approaching residents and asking them to participate in your SafiSan social marketing session it is preferable to work through making appointments. Indeed, effective social marketing starts with showing respect for the members of your target community

Making an appointment has a number of advantages:

- ⇒ Your hosts know why you are coming and have an idea with regard to the duration of your visit
- ⇒ If you work through appointments your hosts will have more time for you
- ⇒ More people are likely to attend your social marketing session as a result of local mobilisation
- ⇒ Your hosts can prepare themselves for your visit by having some questions ready
- AndYou are likely to reach people who otherwise would not have attended (women, the landlord, landlady, etc.)

Make sure that when you make an appointment you record the following information in your diary:

No.	Information	Remark
1	Name of your contact person	Please record the full name
2	Telephone number of your contact person	Also give your telephone number to the contact person
3 Location of the plot		Area, village, section, etc.
4 Address		Including plot number, etc.
5	A nearby landmark	E.g. a church , a shop, a community hall
6	The precise time and date of your appointment	For effective planning
7 Any other relevant information		E.g. the colour of the gate







No. 4: Duration of SafiSan marketing sessions

How long should a SafiSan social marketing session last?

During daytime and even during evenings people are usually busy. Having made an appointment does not mean your SafiSan social marketing session can last for hours

Ideally a SafiSan social marketing session should not take more than 1.5 hours (90 minutes)!!

Things are different, of course, if your hosts are keen to get more information from you or if they ask many questions



Social Animators Handbook

39 | "




No. 5: Planning your day

Plan your work: Number of sessions per day

If it takes between one (1) hour and two (2) hours to conduct a SafiSan social marketing session, you will be able to conduct approximately 3 to 5 sessions per day. Why?Because you will need time for the following activities:

- ⇒ Making appointments
- ⇒ Walking from one plot to the other
- Ensuring that everything is ready for your session (preparatory activities such as ensuring that all participants have a seat and do not have to sit in the hot sun)

Moreover, some sessions will take longer than expected, simply because some people arrive late or because participants ask many questions





No. 6: The work schedule of a Social Animator (sample)

Date Time Activity Remarks				
Jate		Time	Activity	Remarks
21 April 2013	Sunday	9:00hrs	Go to church	
2015		12:30hrs – 14:30hrs	Conduct SafiSan Baraza Show	Call Mary of Oloolasier
		15:30hrs	Watch Man. United game with John	
		18:30hrs	Confirm appointments for tomorrow	
22	Monday	8:00hrs – 12:00hrs	Make appointments in London area	Together with Mary of Oloolaiser
		12:00hrs – 13:00hrs	Lunch	
		13:15hrs – 14:45hrs	SafiSan social marketing session in Kware (follow-up visit)	John Mutini, Plot 324, tel. 078 56789
1		15:00hrs – 16:15hrs	SafiSan social marketing session in Kware	Felistas Tomboni, near Catholic church, tel. 075-23348
		16:30hrs – 17:45hrs	SafiSan social marketing session in Tschuki-Tschuki	Java Dormans, near the Kabino Tombani market, tel. 079-34569
		18:00hrs	Confirm tomorrow's appointments	
23	Tuesday	8:00hrs – 9:00hrs	Meeting with Customer Care section of Oloolaiser	Call Mary to check if the meeting will take place
		9:30hrs – 10:45hrs	SafiSan social marketing session in London area	Raila Kenyatta, plot 114a, tel. 075-44456
		11:00hrs – 12:00hrs	SafiSan social marketing session in Tschuki-Tschuki (follow-up)	Uhuru Odinga, plot near community hall, tel. 073-2231
		12:00hrs – 13:00hrs	Lunch with Damaris & confirm tomorrow's appointments	~
		13:15hrs – 14:30hrs	SafiSan social marketing session in London	Desmond Tuttifrutti, plot 56b, tel. 075-9876
		15:00hrs – 16:15hrs	SafiSan social marketing session in London	John (?), plot next to the mosque, tel. 078-4567
		16:30hrs – 17:45hrs	SafiSan social marketing session in London	Abdul Mohammed, plot near CARE hand pump, no phone
		19:00hrs	Table tennis game with John and Linda	Abdallah Suleiman, plot 34, tel. 078-3579
24	Wednesday	8:00hrs – 12:00hrs	Planning meeting with all other Social Animators & the WSP	Call Sheillah, Eden and John
8		12:00hrs – 13:00hrs	Lunch with Jacqueline	
		13:30hrs – 17:00hrs	Making appointments in Kambani Fly-Over area	Coordinate with Sheillah
		17:00hrs	Confirm appointments for tomorrow	
25	Thursday	8:00hrs – 9:00hrs	Preparation of the baraza in Kambani Fly-Over	Call Mary and John to ask for the site
		9:30hrs – 10:45hrs	SafiSan social marketing session in Tombani area	Kamuzu Banda, near the St. Mary's Catholic Church, no phone

ļ		13:15hrs – <mark>14:30</mark> hrs	SafiSan social marketing session in Tombani area	John Moroje, tel. 074-67892	
)		15:00hrs – 16:15hrs	SafiSan social marketing session in Gazkuni	Abdel Rahman, plot 344, no phone	\bigcirc
		16:30hrs – 17:45hrs	SafiSan social marketing session in Gazkuni	Saituni Lamacheck, plot 3a (??), tel. 078-848382	
		18.00hrs – 18:45hrs	Confirm appointments for tomorrow	Check with Mary	
		19:00hrs	Table tennis game with John and Linda		
26	Friday	Etc.	Etc.	Etc.	
27	Saturday	Etc.	Etc.	Etc.	

41

SafiSan social marketing session in Tombani (follow-up)

Lunch with Damaris & confirm tomorrow's appointments

Social Animators Handbook

11:00hrs – 12:00hrs

12:00hrs - 13:00hrs




Kenneth Chiluba Sata, tel. 075-456782 (ask for the shortcut to the plot)

Call Abdel to ask for the Tombai > Gzkuni shortcut (is it blocked?)



No.	How to plan your plot and household visits	Explanation:	
1	Always try to be punctual (on time)!!!!!	It's better to be (a bit) early than too late!	
2	If one of your appointments is delayed, make a new one	If you have a delay which is caused by you or by the people you are visiting it's advisable to skip this marketing session instead of being late at all the other appointments you made for the day. Make sure, however, that you make a new appointment	
³ TIP : You can give the people you have planned to visit a phone call to remind them about the SafiSan marketing visit		When you give them a call, tell your respondents when you expect to arrive	
4	 In case you are late: ⇒ Apologise and explain your delay ⇒ If necessary make a new appointment 	Always be friendly. Apologise if you do something wrong	
5	In case your respondents are late or not ready to receive you, you are advised to make a new appointment	Make sure you look for a free slot in your appointment schedule	
6	If you feel you will be late for an appoint- ment, or if you are unable to make it to the next appointment, always inform the peo- ple you have made an appointment with	Don't hesitate Always communicate!	







No. 8a: Being efficient, being effective... means being on time

ONCE MORE: Always try to be on time. Social marketing does not work well if you arrive late only to find that people have been waiting for you. If you really can't make it on time make sure you inform (call) your contact person

No. 8b: Working mornings, evenings & weekends

As a social marketer you want something from others, <u>you want to sell a product!</u> This also means that you have to be flexible. It is not up to you to tell the members of your target community when you are ready to meet them. On the contrary, you should adapt yourself to your target community. If residents are not at home during daytime you should be ready to visit them during evenings or weekends, if that's what they prefer




Social Animators Handbook





No. 9: Preparing your household & plot-level social marketing sessions

No.	What is in your Tool Box?	Explanation:
1	Your copy of the <u>Social Animators</u> <u>handbook</u>	You need it for your work, never leave home without it!
2	Visiting schedule, appointment list	You need to plan your visits welland remember always be on time!!
3	Registration form, posters, brochures, etc.	Make sure you have sufficient copies of these documentsand use them. They con- tain the information on the people you are trying to convince to adopt a better toilet
4	Scale model of toilets	Carry your scale model andmake sure all pieces are there
5	Backpack, baseball cap, polo shirt	In addition to being dressed in a respectful way you should carry (wear) some of the SafiSan promotional items such as the baseball cap or the polo shirt
6	The android tablet	This is used to record all the information and also register a client who is interested in the SafiSan toilet
7	Relevant literature	Mainly focussing on the linkages between sanitation and health





No. 10: Your plot & household visit: Step-by step

Introductions (ideally this activities tokes plote prior to the meeting) used to display the SafiSan information and the scale model to Make sure everybody is able to see the scale model!! Introductions 2 minutes Introduce yourself, the WSP and the SafiSan Programme organi you are working for and ask other participants (including the wome the children) to introduce themselves Image: Statistic Statistic Statistic Statistic Statistic Statistic Statistic Statistic Statistic Statistic Statistic Statistic Statistic statistic Statistic	NO	. 10: Your plot & ho	usenc	bid visit: Step-by	step
No. Activity Tool(s) Recommended duration Remark 1 Setting up the session 5 minutes (ideally this activities tokes place prior to the meeting) Image: Setting up the session Setting up the session Setting up the session Setting up the session Image: Setting up the session Make sure everybody has a seat and that there is a table that used to display the SafiSan Programme organity ou are working for and ask other participants (including the wome the children) to introduce themselves 3 Explain the purpose of your visit 3 minutes Setting up the session Setting up the session Setting up the session Setting up the session 4 Provide an outline of the session (see this programme) Setting up the session Setting up the session is likely to take 5 Sanitation in Kenya 4 & 7 S minutes Explain to the participants what they can expect (the main eleme the session) and also indicate how long the session is likely to take 6 Why good sanitation is so impor- tant 4 & 7 S minutes Describe in some detail the public health-related dangers of poor stion 7 Sanitation is a human right! 6a	Exam	ple of a programme of a SafiSa	n Social N	Aarketing Session	
1 Setting up the session 5 minutes 1 Setting up the session 5 minutes 1 Introductions 2 minutes 2 Introductions 2 minutes 3 Explain the purpose of your visit 3 minutes 4 Provide an outline of the session (see this programme) 5 minutes 5 Sanitation in Kenya 4 & 7 6 Why good sanitation is so impor- tant 4 & 7 7 Sanitation is a human right! 6a & 6b 5 minutes 9 Introduce the SafiSan Programme 2 minutes 9 Introduce the SafiSan Programme 3 minutes 5 Sanitation is a human right! 6a & 6b 5 minutes 7 Sanitation is a human right! 6a & 6b 5 minutes 9 Introduce the SafiSan Programme 3 9 Introduce the SafiSan Programme and emphasize the rol the water company (WSP) * 5 minutes Explain the purpose of the programme and emphasize the rol the water company (WSP)	The ta	ble below shows the programme of c	one SafiSan	social marketing session/mee	ting and its proposed duration
Introductions (ideoly this activities tokes place prior to the meeting) used to display the SafiSan information and the scale model in Make sure everybody is able to see the scale model! Introductions 2 minutes Introduce yourself, the WSP and the SafiSan Programme organi you are working for and ask other participants (including the wome the hildren) to introduce themselves Image: Statistic in the purpose of your visit 3 minutes Statistic in the purpose of your visit Provide an outline of the session (see this programme) 5 minutes Explain to talk about the advantages of improved sanitation show what the SafiSan Programme does Why good sanitation is so import tant 4 & 7 5 minutes Explain to the under the session is likely to take Why good sanitation is a human right! 6a & 6b 5 minutes Describe in some detail the public health-related dangers of poor stion Introduce the SafiSan Programme 3 5 minutes Please make your own observations and tell your respondents, winsulting them, what you think Introduce the SafiSan Programme 3 5 minutes Explain the purpose of the programme and emphasize the role of the water company (WSP) Introduce the SafiSan Programme 3 5 minutes Please make your own observations and tell your respondents, winsulting them, what you think Introduce the SafiSan Programme 3 5 minutes Expl	No.	Activity	Tool(s)	Recommended duration	Remark
3 Explain the purpose of your visit 3 minutes [©] Explain why you have approached your hosts for a social marsession [©] Four why you have approached your hosts for a social marsession [©] You want to talk about the advantages of improved sanitation show what the SafiSan Programme does 4 Provide an outline of the session (see this programme) 5 minutes Explain to the participants what they can expect (the main eleme the session) and also indicate how long the session is likely to take 5 Sanitation in Kenya 4 & 7 5 minutes Explain to the participants on the urban low income areas 6 Why good sanitation is so important. 4 & 7 5 minutes Describe in some detail the public health-related dangers of poor stion. 7 Sanitation is a human right! 6a & 6b 5 minutes According to the Constitution and Vision 2030! 8 Ask about the sanitation situation on the plot 7 10 minutes Please make your own observations and tell your respondents, wo insulting them, what you think 9 Introduce the SafiSan Programme 3 5 minutes Explain the purpose of the programme and emphasize the role the water company (WSP) Explain the role of the Water Services Trust Fund (being the function of the sanitation projects which are implemented locally by censed Water Service Providers) 	1	Setting up the session		(ideally this activities takes place	
session ⇒ You want to talk about the advantages of improved sanitation show what the SafiSan Programme does 4 Provide an outline of the session (see this programme) 5 minutes Explain to the participants what they can expect (the main eleme the session) and also indicate how long the session is likely to take 5 Sanitation in Kenya 4 & 7 5 minutes Explain to the participants what they can expect (the main eleme the session) and also indicate how long the session is likely to take 6 Why good sanitation is so important 4 & 7 5 minutes Describe in some detail the public health-related dangers of poor stion 7 Sanitation is a human right! 6a & 6b 5 minutes According to the Constitution and Vision 2030! 8 Ask about the sanitation situation on the plot 7 10 minutes Please make your own observations and tell your respondents, we insulting them, what you think 9 Introduce the SafiSan Programme 3 5 minutes ⇒ Explain the purpose of the programme and emphasize the role the water company (WSP) ⇒ Explain the role of the Water Services Trust Fund (being the fun of the sanitation projects which are implemented locally by censed Water Service Providers) ⇒ Mention the donors (the Government of Kenya, the Bill & Meli	2	Introductions	_	2 minutes	Introduce yourself, the WSP and the SafiSan Programme organisation you are working for and ask other participants (including the women and the children) to introduce themselves
4 Provide an outline of the session (see this programme) 5 minutes Explain to the participants what they can expect (the main eleme the session) and also indicate how long the session is likely to take 5 Sanitation in Kenya 4 & 7 5 minutes With special emphasis on the urban low income areas 6 Why good sanitation is so impor- tant 4 & 7 5 minutes Describe in some detail the public health-related dangers of poor stion 7 Sanitation is a human right! 6a & 6b 5 minutes According to the Constitution and Vision 2030! 8 Ask about the sanitation situation on the plot 7 10 minutes Please make your own observations and tell your respondents, w insulting them, what you think 9 Introduce the SafiSan Programme 3 5 minutes Explain the purpose of the programme and emphasize the role the water company (WSP) Explain the role of the Water Services Trust Fund (being the fun of the sanitation projects which are implemented locally by censed Water Service Providers) Mention the donors (the Government of Kenya, the Bill & Meli 	3	Explain the purpose of your visit		3 minutes	⇒ You want to talk about the advantages of improved sanitation and
6 Why good sanitation is so important 4 & 7 5 minutes Describe in some detail the public health-related dangers of poor stion 7 Sanitation is a human right! 6a & 6b 5 minutes According to the Constitution and Vision 2030! 8 Ask about the sanitation situation on the plot 7 10 minutes Please make your own observations and tell your respondents, winsulting them, what you think 9 Introduce the SafiSan Programme 3 5 minutes S Explain the purpose of the programme and emphasize the role the water company (WSP) ⇒ Explain the role of the Water Services Trust Fund (being the fun of the sanitation projects which are implemented locally by censed Water Service Providers) ⇒ Mention the donors (the Government of Kenya, the Bill & Meli	4			5 minutes	Explain to the participants what they can expect (the main elements of the session) and also indicate how long the session is likely to take
tant tion 7 Sanitation is a human right! 6a & 6b 5 minutes According to the Constitution and Vision 2030! 8 Ask about the sanitation situation on the plot 7 10 minutes Please make your own observations and tell your respondents, winsulting them, what you think 9 Introduce the SafiSan Programme 3 5 minutes \Rightarrow Explain the purpose of the programme and emphasize the role the water company (WSP) \Rightarrow Explain the role of the Water Services Trust Fund (being the fun of the sanitation projects which are implemented locally by censed Water Service Providers) \Rightarrow Mention the donors (the Government of Kenya, the Bill & Meli	5	Sanitation in Kenya	4&7	5 minutes	With special emphasis on the urban low income areas
8 Ask about the sanitation situation on the plot 7 10 minutes Please make your own observations and tell your respondents, we insulting them, what you think 9 Introduce the SafiSan Programme 3 5 minutes \Rightarrow Explain the purpose of the programme and emphasize the role the water company (WSP) \Rightarrow Explain the role of the Water Services Trust Fund (being the fun of the sanitation projects which are implemented locally by censed Water Service Providers) \Rightarrow Mention the donors (the Government of Kenya, the Bill & Meli	6		4 & 7	5 minutes	Describe in some detail the public health-related dangers of poor sanita- tion
on the plot insulting them, what you think 9 Introduce the SafiSan Programme 3 5 minutes ⇒ Explain the purpose of the programme and emphasize the role the water company (WSP) ⇒ Explain the role of the Water Services Trust Fund (being the fun of the sanitation projects which are implemented locally by censed Water Service Providers) ⇒ Mention the donors (the Government of Kenya, the Bill & Meli	7	Sanitation is a human right!	6a & 6b	5 minutes	According to the Constitution and Vision 2030!
the water company (WSP) ⇒ Explain the role of the Water Services Trust Fund (being the fun of the sanitation projects which are implemented locally by censed Water Service Providers) ⇒ Mention the donors (the Government of Kenya, the Bill & Meli	8		7	10 minutes	Please make your own observations and tell your respondents, without insulting them, what you think
	9	Introduce the SafiSan Programme	3	5 minutes	⇒ Explain the role of the Water Services Trust Fund (being the funder of the sanitation projects which are implemented locally by li- censed Water Service Providers)
Gates Foundation and the German Development Bank)	10		5 0 15		Gates Foundation and the German Development Bank)

				Mention the donors (the Government of Kenya, the Bill & Melinda Gates Foundation and the German Development Bank)
10	Presenting the various SafiSan toi- lets and other options (buying a vault only) (see Tool 5, Tool 9 and Tool 15)	5, 9, 15	5 minutes	 ⇒ Use the laminated SafiSan toilet types sheets (Tool 15) ⇒ Use the scale model(s)
11	SafiSan toilets: cost & subsidy	15	5 minutes	Also mention the available brochure
12	How to use a SafiSan toilet	1a & 10b	5 minutes	Urine diversion. What's a dry toilet?
13	SafiSan: compost & emptying	11 & **	5 minutes	The content of the toilet & the role of Sanitation Teams
14	SafiSan & the sanitation value chain	16c	8 minutes	 ⇒ SafiSan, more than just a toilet ⇒ What is the SafiSan sanitation value chain?
15	How to get a SafiSan toilet?	**	10 minutes	 ⇒ Explain the procedure ⇒ Give copies of the flyer/brochure
16	Questions & answers		10 minutes	Ensure that also the women & children participate
17	Yard visit	17	8 minutes	Ensure that your participants walk with you
18	Distribute flyers/brochures, etc.		2 minutes	Do not give out too many brochures and flyers
19	Record data on your hosts		2 minutes	Select the appropriate SafiSan Form(s)
	Total recommended duration		105 minutes	= 1 hour and 45 minutes





No. 11: Who chairs the social marketing session?

In most cases you will chair the meeting (marketing session). However, there may be cases that the landlord or landlady wishes to chair the session. That's perfectly all right. After all you, the Social Animator, are a guest!

AS YOUR LANDLADY, I HAVE WITH ME, MY FRIENDS FROM THE SAFISAN PROGRAMME WHO WILL INTRODUCE TO YOU AN IDEAL TYPE OF TOILET, SO LETS WELCOME THEM.







lo.	Step-by-step	Explanation:
1	First of all you should introduce yourself	Providing your name is usually enough
2	Secondly, you should quickly introduce the SafiSan Programme	Communicate the following (be brief and to the point): ⇒ The name of the programme; SafiSan ⇒ The organisations that are implementing the SafiSan Programme: the WSP and WSTF 4 ⇒ SafiSan is a national programme implemented by the Water Service Providers ⇒ The organisation supporting the SafiSan Programme: KfW, BMGF ⇒ The key objectives of the programme: Improving public health by promoting improved sanitation
3	Thirdly, you should explain the purpose of your visit	 Explain the following (be brief and to the point): ⇒ You are here to promote good sanitation >> the importance of better toilets ⇒ You want to explain what SafiSan can do to improve the sanitation on the plot ⇒ You want to introduce a number of toilet types ⇒ You could say something about the expected duration of your visit
4	<u>Fourthly</u> , You ask your respondents if you can start with the SafiSan promotion	 Ask if all plot residents and/or household members who wish to participate are presen Motivate the women to participate in the SafiSan promotion activity
5	TIP: make sure that the place (within the plot) where you are conducting the promotion activities is comfortable	 ⇒ Is there enough shade, protection against the rain? (etc.) ⇒ Is everybody (including yourself) seated comfortably? ⇒ Is there a table you can use for putting your materials and for using the scale model?







No. 13: How to get a SafiSan toilet? (Procedure & duration)

Towards the end of your visit you have to ask your hosts the following questions:

No.	Questions for your hosts	Action
1	"Do you think the SafiSan toilet is a good toilet?"	If no -> Please record any feedback on how to improve the toilets
2	"Do you think the SafiSan toilet is a solution for you?"	If no -> Please record any feedback on how to improve the toilets
3	"Are you willing to invest in a SafiSan toilet?"	If no -> Please record any feedback on how to improve the toilets
4	"Are you able to invest in a SafiSan toilet?"	If no -> Please record any feedback on how to improve the toilets
5	Would you like to <u>register</u> for a SafiSan toilet?	If yes -> Record the information of the respondent in the SafisApp
6	Would you like the SafiSan team to come back another time?	If yes -> Set an appointment for another visit



Social Animators Handbook





No. 14: Concluding your visit				
No.	Your conclusion	Action		
1	Your hosts (family, household, tenants ,landlord, etc.) are NOT interested in having a SafiSan toilet	No further action but leave the flyer and/or brochure		
2	Your hosts are interested in having a SafiSan toilet but do not want to buy one right now	Propose a <u>follow-up visit</u> & leave the brochure		
3	Your hosts are interested in having a SafiSan toilet but need more time to decide	Propose a <u>follow-up visit</u> & leave the brochure		
4	Your hosts want you to come back another time	Decide on a time and date		
5	Your hosts want to buy a SafiSan toilet (as soon as possible)	Register & explain procedure		
6	Other	Please take an informed decision		





No. 15a: Recording the output of a household & plot visit/session (1)

1. Your hosts are NOT interested in a SafiSan toilet

If your hosts are, for whatever reason, NOT interested in a SafiSan toilet you have to respect their decision. Your hosts may already have a good toilet or they may not want to spend money on buying a SafiSan toilet. Perhaps they prefer another type of toilet.

If your hosts are not interested please do the following:

- Explain that even if people are not interested in buying a SafiSan toilet we would like to know the reason or reasons people have
- Ask your hosts if before you leave you can ask them a few questions that can help the Water Services Trust Fund to improve the SafiSan Programme
- You should handover any useful information received in the field to the WSP member of staff who is responsible for the SafiSan Programme
- All information recorded will be analysed (what are the main reasons why some residents of low income areas are not interested in our toilets?)
- All data will be sent to the WSTF and analysed. This will assist the WSTF to improve the SafiSan Programme and to inform the donors who have invested in the programme

THIS IS THE ONLY MONEY I HAVE SAVED ALL MY LIFE, IF YOU ARE SELLING YOUR TOILET MORE THAN A THOUSAND SHILLINGS, THEN I AM SORRY I CAN'T AFFORD IT



Social Animators Handbook






No. 15b: Recording the output of a household & plot visit/session (2)

2. Your hosts are interested in a SafiSan toilet but do not, or cannot, make a decision right now

If your hosts are interested but cannot or do not want to make a decision right now, the procedure is as follows:

- Ask them if it is a good idea for you to come back another time to give more explanations (a follow-up visit)
- ⇒ If your hosts are in favour of such a visit please schedule an appointment with them for when it is convenient
- ⇒ Tell your hosts that you are very much willing to visit them again
- ⇒ All information recorded will be analysed
- ⇒ All data will be sent to the WSTF and analysed. This will assist the WSTF to improve the SafiSan programme



51





No. 15c: Recording the output of a household & plot visit/session (3)

3. Your hosts are interested and want to buy a SafiSan toilet (as soon as possible)

Your hosts are interested in the SafiSan toilet and want to buy one (perhaps even as soon as possible). If this is the case, please follow the procedure:

- ⇒ Ask your hosts if they want to register.
- ⇒ If the answer is yes: please fill in the information in the SafisApp
- Explain that the information captured will assist in the follow-up and construction of the SafiSan toilet and enable the landlord/landlady/ house owner to receive the PCI.
- ⇒ Explain the procedure further:
 - 1. The interested landlord/landlady/house owner is registered by the Social Animators.
 - 2. The customer also receives from the WSP:
 - A list of technical options available (with prices and PCI mentioned)
 - o A list of licensed local artisans
 - A package on the available micro-credit products which are on offer locally (provided by banks such as K-Rep Bank)- if applicable.
 - The customer can contact the local artisan and make payment arrangements and agree on an initial payment
 - 3. Customers can pay the whole amount or agree on payments in instalments. It is important to make sure that the artisan receives the last payment <u>AFTER</u> the completion of work and after the inspection
 - 4. The artisan visits the customer (plot/yard) and identifies the site for the toilet (assesses the site identified during the Social Animator's yard visit). During this visit the artisan and the customer agree on a date for the start of the construction or assembly of the SafiSan toilet



YOU WILL GET THE REST OF THE PAY AFTER YOU HAVE COMPLETED. PLEASE FIX THE DOOR

Social Animators Handbook





No. 15d: Recording the output of a household & plot visit/session (4)


- 1. Your hosts are interested and want to buy a SafiSan toilet as soon as possible (continued)
 - 1. **IMPORTANT**: <u>The PCI is only paid after the inspection of the new toilet by the water company</u>
 - 2. The artisan informs the customer about the start of the construction/assembly works
 - 3. The local artisan constructs/assembles the SafiSan toilet
 - 4. After the completion of the works (including landscaping and toilet beautification) the toilet is inspected by a staff member of the water company (WSP). The WSP staff member takes a geo-referenced picture of the facility and makes notes regard-ing the quality of the works
 - 5. Only after this inspection will the PCI be paid
 - 6. After the inspection the customer can pay the outstanding amount to the local artisan
 - 7. If the customer has any complaints about the procedure, delays, construction works or the toilet itself, he or she can always contact the water company (WSP)
 - 8. The water company has a customer complaints procedure and will treat all complaints urgently and with utmost care
- Handwashing is considered a critical aspect in sanitation. Please ensure that you emphasize: No PCI will be paid until the handwashing equipment has been installed

MADAM, HOW COMES MY TOILET HASN'T BEEN FINISHED FOR OVER A YEAR NOW? IS THERE A POLITICAL REASON OR WHAT?



Social Animators Handbook





No. 17: Data management

SafisApp

- ⇒ SafisApp is a mobile application utilized to collect information on the plot-level sanitation infrastructures.
- It simplifies the task of the Social Animators by reporting real-time data on plot registrations and toilet application in the online dashboard; This includes geo-referenced pictures
- ⇒ The app also captures technical appraisal data to help the finance team of the WSP in the payment of the PCI

Approach

Due to required remote transfer of implementation information from the field, Social Animators must submit data online The mobile application has been designed to work off-line but access to internet is a condition that has to be met so as to remotely send reports using the application.

Tablets have been provided by the programme in order to assist in capturing information while in the field.

Data analysis

The WSTF will be implementing SafiSan sanitation projects all over Kenya. Since the data that is recorded in the app is real time, staff at WSTF will be able to access the information when need arises. The app information will be linked to MajiData and any necessary management information system: An analysis can be done which will focus on the following among other questions:


- ⇒ Why some residents of low income areas not interested in investing in SafiSan toilets?
- ⇒ The proportion (%) of residents who are not interested in investing in SafiSan toilets
- ⇒ The proportion (%) of residents who are not able to invest in SafiSan toilets







3. The safisan mini fairs





Social Animators Handbook





No. 1: What are SafiSan Mini Fairs?

Description	Explanation:		
SafiSan Mini Fairs are public shows held at designated	SafiSan Mini Fairs:		
(central) locations where SafiSan toilets and SafiSan information (poster, brochures, flyers) are displayed for purposes of promoting sales	Are announced a few days before hand using posters and megaphone, or even mass media announcements		
	⇒ Are colourful events (showing the SafiSan corporate colours)		
	⇒ Should be attended by various stakeholders		
	Are "energized activities" that create a lot of interest with regard to sanitation and SafiSan within urban communities		
	Provide a platform for providing detailed explanations (with regard to the SafiSan toilets and the programme), demonstrations (using a demonstration toilet), distribution of information materials, and sani- tation-related performances (by performing artists such as comedians, dancers, disc-jockeys)		
With the Mini Fairs the SafiSan Programme <u>targets</u> <u>the following population categories, groups and indi-</u> <u>viduals</u> :	⇒ For many residents of urban low income areas the SafiSan Mini Fair and the SafiSan Baraza (Shows) will be the first time they obtain (de- tailed) information on the programme and on the SafiSan toilets		
→ Residents of the urban low income areas	⇒ The SafiSan Mini Fairs, like the SafiSan Baraza Shows, act as an intro-		
⇒ Landlords and landladies (the sanitation decision makers)	duction to the household & plot-level visits (the door-to-door visits). The Mini Fairs and the SafiSan <i>Barazas</i> are events where people come to hear about SafiSan (often for the first time), where appointments		
→ Householders	are made and even initial demand is created		
→ Tenants			
➡ Women and children			
⇒ Local opinion leaders (e.g. church leaders)			
⇒ Other local stakeholders (e.g. the Area Chief)			








No.	Objectives & messages of the SafiSan Mini Fairs	Explanation:
1	Bringing together key stakeholders and residents of the urban low income areas in particular to partici- pate in the launch of the SafiSan Programme and toilet (a new product in the market)	Reaching the population of one or more urban low income areas by organising a sanitation event which is informative, interesting and entertaining areas
2	Provide a platform for local stakeholders to sensi- tise the community on the need for adopting im- proved sanitation & hygiene practices and better toilets	For example, the WSP, the Area Chief, the County representative, the PHO and local opinion leaders are given a forum to explain to the community the attributes and benefits of improved sanitation practices
3	 ⇒ Sensitising residents on the advantages of adopting improved sanitation and good hand washing practices (one should not go without the other) ⇒ Informing residents (awareness creation) on the SafiSan Programme and the toilets (i.e. the attributes of the SafiSan toilet) ⇒ Informing residents on all relevant SafiSan related procedures (how to get a toilet) 	 ⇒ The target community should be able to get to know the benefits/attributes of the SafiSan toilets ⇒ Proper hygienic & sanitation practices should be explained by relevant professionals (e.g. the PHO) ⇒ Indeed, the importance of good hand washing practices should be emphasised ⇒ Improved sanitation also means sensitisation on the SafiSan sanitation value chain
4	Explain the Financing options (PCI) of the SafiSan toilet available	 ⇒ Explain the incentive component of the SafiSan toilet in detail. ⇒ Explain the various financing options e.g. paying in cash, instalment or get a loan from a micro-finance
5	Create a large (as large as possible) group of early adopters	 ⇒ Interested households and landlords can register and appointments can be made for follow-up visits ⇒ To speed up the adoption of improved toilets the creation of a significant group or early adopters is important
6	Assess the acceptability of the product (features, price, etc.)	The SafiSan Mini Fairs provide the opportunity to make an early as sessment of customer response
7	Demonstrate the SafiSan Toilets and showcase the scale models	The community will be able to view and sample the different types/ design of toilets available with different prices
8	Sensitize the target public on availability and acces- sibility of the SafiSan toilets (how, when, where, how much)	 ⇒ Inform the public where to get the SafiSan toilet ⇒ Introduce the WSP's representative ⇒ Explain the procedures involved in the registration
9	Providing a <u>platform</u> for the Social Animators to es- tablish contacts in the low income area(s) and to make appointments with landlords/landladies and householders	 ⇒ Social Animators are part of the team that organises the SafiSan Mini Fairs ⇒ The Social Animators will also be acting as Mini Fair hosts engaging directly with the public (visitors) n place for demonstration





No.	Organisation of Mini Fairs	Explanation:
1	Preliminary planning meeting with key stakeholders organised by the <u>Project</u> <u>Task Team</u>	 ⇒ This meeting is preferably attended by the entire Project Task Team, relevant WSP staff, the PHO, the Area Chief, County & Council representatives, local church ministers, heads of local school, women leaders, youth leaders, etc. ⇒ If necessary a special Mini Fair planning committee can be created during this preliminary meeting. This committee can be made responsible for the organisation of the Mini Fairs, SafiSan <i>Barazas</i>, etc.
2	Identification of key organisers and other participants	Key organisers/participants are: the WSP, the WSTF, the PHO, the Area Chief, County and Council representatives, local church leaders, opinion leaders, landlords, women & youth leaders
3	Selection of the date and suitable venue	⇒ As deemed appropriate by the planning committee
		⇒ The venue should be affordable, known and accessible to all stakeholders
4	Development of a detailed programme for the one or more SafiSan Mini Fairs and/or SafiSan <i>barazas</i>	 The programme should show all key activities, timetable, maximum duration of activities, persons responsible (key speakers, etc.) and any other relevant information Each activity should be accompanied by a summary description of all activities, a detailed lists of required materials and a detailed list of all important contacts






No.	Organisation of Mini Fairs	Explanation:
5	 ⇒ Each Mini Fair should be publicly announced 1-3 days before the event takes place ⇒ These announcements should reach the key target participants 	 The public announcement can be done: ⇒ Invitation letters key opinion leaders, women leaders (etc.) ⇒ During a Chief's baraza ⇒ By putting up posters and/or banners at strategic locations 5 – 2 days before the event (please respect all local by-laws) ⇒ By a local radio station ⇒ By using a PA system (e.g. a megaphone). Preferably this is done the evening before the event is supposed to take place
6	The Project Task Team or the Mini Fair planning committee should make sure that the right team is in place and that this team has the right equipment and persons (Social Animators, disc-jockey, artists, etc.) are in place	 A few items that may appear on the equipment list: ⇒ - 2 or 3 (tarpaulin) party tents - A large tent with chairs where stakeholders can sit - One or two other tents for displaying SafiSan publications and for registration ⇒ A demonstration SafiSan toilet ⇒ A pick-up van with a mounted megaphone for announcements ⇒ A hand-held megaphone ⇒ A generator If a disc-jockey is asked to liven up the Mini Fair he/she should bring his/her own equipment
8	The venue should be colourfully decorated	 ⇒ The venue should be adorned with the SafiSan Programme colours ⇒ The SafiSan team should be wearing their SafiSan visibility gear (baseball caps, polo-shirts, etc.)







4. Barazas and baraza shows



Social Animators Handbook





No. 1: SafiSan Baraza Shows: Description and key objectives Objectives What is a baraza? No. 1 The SafiSan Barazas: ⇒ A baraza is a community gathering, that is often organized by the Area Chief and which takes place at a specific well-known loca-⇒ Gather residents and experts around an importion. tant theme; sanitation ⇒ A baraza brings people together and allows them to deliberate on ⇒ Provide information to residents on the SafiSan specific key issues in the society Programme and its activities ⇒ During *barazas* participants (attendees) are, in most cases, given ⇒ Provide an opportunity to inform the residents the opportunity to ask questions, raise concerns, make suggesof low income areas about the SafiSan prodtions and express their own views ucts (toilets) ⇒ The SafiSan baraza shows are gatherings during which the partici- \Rightarrow To create awareness about the importance of pants will deliberate on community-level sanitation issues in and hand washing and other hygiene practices indiscuss the for adequate (improved) sanitation cluding toilet cleanliness ⇒ Bring together residents (tenants, landlords, women, children, etc.), experts and other stakeholders During the SafiSan Barazas the following sanita-The promotion of good sanitation (improved toilets) requires the use of carrots and sticks tion-related issues have to be addressed: ⇒ Why good sanitation means better health ⇒ Good sanitation is a human right ⇒ Good sanitation and the Constitution ⇒ Good sanitation and Vision 2030 \Rightarrow Landlords have the obligation to provide good sanitation to their tenants ⇒ By-laws that address sanitation



Social Animators Handbook




No.	Objective	Explanation:
1	Create awareness regarding the need for improved and adequate sanitation	Participants should know the importance (and advantages) of improved sanitation. There is need to emphasise the health impact
2	Create awareness with regard to sanitation being a hu- man right. Landlords and landladies, therefore, have to provide their tenants with a sufficient number of ad- equate sanitation facilities	Refer to Vision 2030, and the Constitution (see Appendices 1 & 2)
3	Introduce and create awareness about the SafiSan Pro- gramme and toilets (this can be done by having a dem- onstration toilet or a number of scale models on site)	 Enable the attendees to know more about the SafiSan Programme and about the SafiSan toilets: ⇒ How do the SafiSan toilets look like? ⇒ How to use and maintain a SafiSan toilet? ⇒ What are their advantages? ⇒ How much do they cost? ⇒ How much PCI is provided? ⇒ How to get a SafiSan toilet?
4	Emphasise the importance of hand washing, other hy- giene practices and the need to keep toilets clean	Emphasise that a SafiSan toilet can be equipped with a hand washing facility (at an added cost)





No. 3	No. 3a: Organisation of the SafiSan Barazas and Baraza Shows(1)			
No.	Organisation of the Mini Fairs	Explanation:		
1	Preliminary planning meeting with key stakeholders organ- ised by the <u>Project Task Team</u>	This meeting is preferably attended by the entire Project Task Team, relevant WSP staff, the PHO, the Area Chief, County & Council representatives, local church ministers, heads of local school, women leaders, youth leaders, etc.		
		⇒ If necessary a special Baraza Show planning committee can be created during this preliminary meeting. This committee can be made responsible for the organisation of several Mini Fairs, SafiSan Baraza Shows, etc.		
2	Identification of key organisers and other participants	Key organisers/participants are: the WSP, the WSTF, the PHO, the Area Chief, County and Council representatives, local church leaders, opinion leaders, landlords, women & youth leaders		
3	Selection of the date and suit-	⇒ As deemed appropriate by the planning committee		
	able venue	⇒ The venue should be affordable, known and accessible to all stakeholders		
4	Development of a detailed programme for the one or	The programme should show all key activities, timetable, maximum duration of activities, persons responsible (key speakers, etc.) and any other relevant information		
	more SafiSan Mini Fairs and/or SafiSan <i>Baraza</i> Shows	Each activity should be accompanied by a summary description of all activities, a de- tailed lists of required materials and a detailed list of all important contacts		







No	No. 3b: Organisation of SafiSan Baraza Shows					
Organ	isation of <i>Baraza</i> Shows	Explanation:	Explanation:			
Organising a public baraza is a step-by-step process.		The SafiSan <i>Barazas</i> are organized in the form of an activity sheet showing which activity will be carried out at what time, who will be in charge of the activity and the key message of the activity				
Activ	ities preceding the Baraza					
No.	Activity	Timing	Person (s) respon- sible	Message (s)		
1	Public announcements through the church, Chief's <i>Baraza</i> , village elders and local media	One (1) week be- fore the b <i>araza</i>	Opinion leaders, the Chief, church ministers	Awareness on the importance of the <i>baraza</i> , the objectives and key messages of the <i>baraza</i> , who are expected to attend, venue and time		
2	Posters at all public and strategic places (Chief's Camp, churches, shops, DC's Of- fice, health centres, markets, public toi- lets, places where public gatherings take place)	Three (3) days be- fore the <i>baraza</i>	Customer Ser- vices Assistant of the WSP, Social Animator	Awareness on the importance of the baraza, message of the baraza, who are expected to attend (guests and target groups), venue and time		
3	Planning preliminary meetings with key stakeholders: WSP staff, the Chief's of- fice, heads of local schools, church minis- ters, women groups, youth groups, CBOS, NGOs, The Local Authority, the County	1.5 days	Social Animator, CSA/WSP	All stakeholders are responsible to jointly orga- nise SafiSan Programme meetings (e.g. SafiSan <i>Baraza</i> Shows)		
4	Megaphone announcements mounted on a pick-up van	One (1) day be- fore the <i>baraza,</i> preferably in the early afternoon	WSP-Customer Services Assistant Social Animator	Awareness on the importance of the baraza, message of the baraza, who are expected to attend, venue and time		







No.	Activity	Duration	Person (s) Responsible	Massaga (c)
NO.	Activity	(in min- utes)	Person (s) Responsible	Message (s)
1	Waiting for crowd to gather	60	Task Team/Drama Group	Music and a song
2	Start of the baraza	2	Chief	Asking for everybody's attention
3	Word of prayer	3	Appointed by Chief	
4	Introductions	5	Chief	Chief introduces WSP and SafiSan Programme
5	Explain the <i>baraza</i> 's objec- tives	5	Project Task Team	Explain the SafiSan Programme to the residents
6	Overview of the programme	5	Project Task Team	SafiSan Programme & attributes of the SafiSan toilets
7	Presentation by WSP	10	Managing Director	Introduce the SafiSan Programme
8	Presentation by the Council	5	Council representative	Support provided by the Council on sanitation issues
9	Skit on health & hygiene	15	Drama group/choir/poet	Advantages of safe sanitation
10	Health & hygiene presenta- tion	10	Public Health Officer	Safe sanitation and the Public Health Act
11	Importance of community participation	10	Project Task Team/village/ women's group/youth rep.	How the community is involved in the SafiSan Pro- gramme
12	Skit, poem, song, etc.	15	Drama group/choir	Community participation
13	Q&A	15	SafiSan Project Task Team	All queries & ideas are taken addressed by the SafiSan Team
14	Closing the <i>baraza</i>	5	Chief	Thanking participants/announce plot & household visits
Expected duration of the <i>baraza</i> :		105	<< Excluding the time needed for the crowd to gather	







No.	Role of the Social Animators	Explanation:
1	Become a member of the Project Task Team and participate in the preparation of the overall work plan (programme)	 Social Animators perform an important role within the SafiSan Programme Without awareness creation and social marketing of SafiSan products the programme is unlikely to be successful
2	Participate in SafiSan planning meetings	Planning meetings for specific activities such as the plot & household vis- its, the SafiSan Mini Fairs and the SafiSan <i>Baraza</i> Shows
3	Organise public meetings	This includes inviting all relevant stakeholders to SafiSan public meetings (e.g. SafiSan Mini Fairs and <i>Baraza</i> Shows)
4	Run the SafiSan demonstration toilet & sanitation tent during SafiSan <i>Baraza</i> Shows and Mini Fairs	For example, the Social Animators will be responsible for ensuring that the tent has all the information materials required and that any potential customer making inquiries is attended to
5	Assist in creating awareness about the SafiSan Programme	Put emphasis on what the SafiSan Programme is all about and marketing the SafiSan toilets- the attributes and the benefits
6	Invite opinion leaders to SafiSan Programme ac- tivities in consultation with the Project Task Team	Inviting all stakeholders to SafiSan Programme meetings
7	Facilitate discussion forums for opinion leaders and initiating a community mobilization process on the SafiSan Programme and activities with ref- erence to promotional activities to improve sales of the SafiSan Toilet	Promoting all SafiSan activities and the sale of SafiSan toilets








8	Collect data on project areas and on (poten-	Assess the current sanitation situation
	tial) customers	Assess demand for SafiSan toilets
9	Carry out the announcements (e.g. using a megaphone)	Create awareness about the social marketing activities the SafiSan Pro- gramme is planning. For example <i>barazas</i> and door to door visits
0	Carry out the plot & households visits pro- gramme & participate in the implementation of the town and area-level activities	Town and area-level activities such as the SafiSan Mini Fairs and the SafiSar <i>Baraza</i> Shows
1	Market the SafiSan products (e.g. the toilets, hand washing facilities, laminated posters, etc.)	Sensitizing the residents on the importance of accessing adequate and improved sanitation with regard to the constitution, health benefits etc.
	This is the main role of the Social Animators!	Emphasize the need, for landlords, landladies and householders, to in vest in improved sanitation
		Convince residents by explaining the attributes of the SafiSan toilets and the (public health and environmental) advantages of the SafiSar sanitation value chain
12	Register potential and new customers	For example, residents willing and able to buy a SafiSan toilet can register themselves immediately after a plot visit or a baraza
.3	Capacity building and training	Offering supportive and appropriate trainings/information (advice) to <u>cus</u> tomers before and after sale of the SafiSan toilet
.4	Report challenges faced and making sugges- tions	The Social Animators are also expected to contribute to the improve ment of the SafiSan Programme
		Social Animators will acquire a detailed knowledge with regard to the localities they work in and with regard to the social marketing pro gramme, its effectiveness and efficiency





5. Involving opinion leaders





Social Animators Handbook





No. 1: Why the SafiSan Programme is involving local opinion leaders?

Objectives	Explanation:
⇒ General: Opinion leaders are influential and re- spected members of a community, group or soci- ety to whom others turn for advice, opinion and views. They are often a minority, early adopters, who pass information on new products to not so well informed segments of the population. Opinion leaders can be: politicians, the Chief, church leaders, school teachers, village elders etc. (Business Dictionary)	 The role of opinion leaders within the SafiSan Programme can be summarised as follows: ⇒ To inform the public on the SafiSan Programme ⇒ To promote the sale of SafiSan toilets particularly in public forums (e.g. church services, public community-level meetings) ⇒ To emphasise the rights and responsibilities of community members, landlords, landladies, tenants, etc.
Promotion and sale of the SafiSan toilet must concentrate on the <u>primary users</u> and on those who <u>influence</u> them in the family circle or the wider community social structures	 To promote good hand washing and hygiene practices (e.g. keeping toilets clean) NOTE: <u>Opinion Leaders</u> are likely to have a major influence on the credibility of SafiSan Programme and hence will have a bearing on the success or failure of the project



Social Animators Handbook





No. 2: Role opinion leaders can play within SafiSan		
Role	Explanation:	
Convince the main SafiSan target groups (land- lords, landladies & householders) to invest in improved sanitation	Sanitation and hygiene improvements require political <u>will and support</u> . The SafiSan Programme will benefit if social, cultural, and political leaders are mobilised, mo- tivated and given an active role to participate to promote the SafiSan Programme and its activities	
Convince the main SafiSan target groups (land- lords, landladies & householders) to adopt good hand washing and hygiene practices	NOTE: According to the publication <u>Impact of Opinion Leaders</u> : "One influential per- son's word of mouth tends to affect the buying attitude of two other people on average and for dissemination of information in the market, <u>opinion leaders are the</u> <u>most important source.</u> " (Channey M. Isabellah, 2001)	
To reach larger proportion of the population of the low income areas		








No. 3: Activities that benefit from the contribution made by opinion leaders

No.	Organisation	Explanation:	
1	SafiSan toilet promotional campaigns (e.g. SafiSan Mini fairs & <i>Baraza</i> Shows)	Opinion leaders should be invited to SafiSan Programme activities to highlight and promote the programme and the SafiSan toilets	
2	SafiSan Programme awareness & Sensiti- sation Workshops	Such local opinion leaders include; Village elders, Area Chiefs, DCs, local MPs,	
3	Barazas organised by the Chief	women leaders, youth leaders, church ministers, etc. (see the List of Acronyms)	
4	Church services and other church func- tions		
5	Mass media activities and programmes (TV, radio, and print) can benefit from the participation of- or endorsement given by opinion leaders	NOTE: Inviting guest speakers/experts, such as the PHO, to SafiSan Programme functions will be highly encouraged	



WE ARE SHIFTING INTO THAT TOILET, I DON'T SEE WHY WE SHOULD HAVE A MORE BEAUTIFUL TOILET THAN OUR LEAKING HOUSE

71

Social Animators Handbook



6. Mass media announcements



Social Animators Handbook





No.	Why using the mass media?	Explanation:	
1 Wide coverage		⇒ Mass media (e.g. local TV and radio stations) ⁵ are able to cover a large audience and (in most cases) a wider range of target audiences within a short time span.	
		⇒ Using the mass media, therefore, can be effective during both; awareness creation and marketing phases.	
		Messages diffused through the (local) mass media can have a positive impact upon activities taking place at the area and plot level	
		A disadvantage of using mass media; SafiSan also pays for reaching people who do not belong to the target audience (e.g. residents in rural areas)	
2	Many people have access to mass media devices (radio, TV and in- ternet on mobile phones)	Residents of urban low income areas are able to get the messages concerning the Saf- iSan toilet and programme through mass media announcements	
3	It is both visual and audio	The target audience can hear (radio & TV) or see (TV) the message that is being passed	
4 Mass media announcements can generate awareness, interest and		It is advisable to create mass media messages for all ages in English, Kiswa- hili or both?	
	even excitement	Preparing the mass media announcements requires considering the following aspects: Choosing the right language, composing the right message, choosing the right (broadcasting) time, the right persons (opinion leaders)	
		It is also crucial to ensure that the mass media announcements are linked to and compatible & coordinated with the other SafiSan (social marketing) activi- ties. This is important in order to achieve impact and synergy	







No.	No. 2: Objectives of the mass media announcements		
No.	Objectives	Explanation:	
1	Generate awareness, interest and even excitement among the target audiences with regard to the (1) importance of good sanitation, (2) the SafiSan Programme and (3) the SafiSan toilets	 ⇒ Mass media can be effective and efficient tools during awareness creation and marketing ⇒ But in the case of the social marketing of improved toilets mass media announcements & programmes are not sufficient. Area and plot/household-level activities are key to SafiSan's success ⇒ Local activities can, however, greatly benefit from the mass media announcements 	
2	To create more awareness on the impor- tance of hand washing	With this message the entire population is reached <i>and targeted</i> (e.g. rural and urban areas, school children, the elderly, business men, prisoners, etc.)	







No.	Step-by-step	e mass media announcements Explanation:	
1	Identify popular local TV and Radio stations and key timings for maximum coverage	The Project Task Team (including the customer service- or public relations sections of the WSP) will have to identify popular local radio and TV stations to air the SafiSan announce ments	
owners) but costs (per target audience member) are high if the targe just a small proportion of the overall audience		TV and radio messages can target a specific audience (e.g. landlords & household owners) but costs (per target audience member) are high if the target audience is just a small proportion of the overall audience	
		⇒ The general public message should be on good hand washing and hygiene practices	
3 Develop the message(s) to be aired		 Mass media messages should be: ⇒ Able to address (or create) customer needs and preferences ⇒ Offer solutions to local conditions (e.g. a toilet that is adapted to local soil conditions 	
		⇒ In other words, mass media messages should make sense to the target audiences	
4 Review the message to ensure it captures the desired effection of the		A message and the diffusion method used by the mass media can be tested at a small-scale (discussing it with a relative small number of people belonging to the target audience)	
		In other words, members of the target audience can participate in the development of the mass media announcements	
5	Air the message to the in- tended audiences	Release the message to the intended audience	









No	No. 4: Using mass media announcements at area level		
No.	Activity	Explanation:	
1	Using mass media announcement re- cordings during area level SafiSan activi- ties using audio or video equipment	For example, during the SafiSan <i>Baraza</i> Shows or Mini Fairs	







GUIDELINES FOR THE SOCIAL ANIMATOR

Social Marketing of Improved Sanitation



Social Animators Handbook



77



No. 1: The SafiSan Programme		
The Programme	Explanation:	
What is the SafiSan Programme?	SafiSan is a Water Services Trust Fund programme that aims to improve the living conditions of the urban poor in Kenya through enhanced <u>access to</u> <u>basic sanitation and safe water</u>	
	It targets the population of the urban sanitation hotspots; the informal and formal low income urban settlements. It is supposed to reach 600,000 people with sanitation facilities and up to 200,000 with water service provision in low income urban areas in Kenya	
	The project should enable the residents to <u>apply sound hygiene practices</u> . The project will achieve these objectives by developing, testing and imple- menting innovative practical technologies and tested concepts for onsite sanitation systems	
	NOTE: Sanitation at world level	
	Currently, the conventional sewer system has left out about 2.6 billion in the world without appropriate sanitation facilities.	
	The SafiSan Programme is seeking to greatly improve the current sanitation situation in urban Kenya	







No. 2: The SafiSan Programme: Stakeholders, their roles and responsibilities

No.	Stakeholder	Roles and responsibilities	Remarks
1	Water Services Trust Fund (WSTF)	Provide support to the WSPs (funding projects, technical support)	Including toilet designs, feedback & data collec- tion ⁽²⁾
2	Water Service Provider (WSP) ⁽¹⁾	Local implementers of the SafiSan Programme	Coordination, inspection of toilets, data collec- tion
3	Licensed local artisans	Construction or assembly of the SafiSan Toilet	Trained by the SafiSan Programme
4	Sanitation Team	Emptying toilets and transporting	Trained by SafiSan Programme. Can also inspect SafiSan and other toilets
5	Local treatment facility operators	Treatment of the contents of improved and unimproved toilets	To reduce public health & environmental risks. A key element in the sanitation value chain
6	Urban communities	Beneficiaries, awareness creation, communicating com- plaints and ideas to the WSP and SafiSan Programme	The WSP has a customer complaints procedure
7	NGOs & CBOs	Provide support to the WSP and the urban communities	The WSP can seek assistance from NGOs and CBOs
8	The Development Partners ⁽³⁾	Funding of the SafiSan Programme and quality control at all levels	Provide financial and technical support
9	Ministry of Water and Irrigation	Parent ministry of the WSTF and the WSPs	The Ministry is responsible for infrastructure development
10	Ministry of Health	Ministry responsible for sanitation	Emphasis on awareness creation & education
11	Local and County Authorities	The County owns the WSP and sets the development agenda	Support the programme through awareness creation

This table shows the main SafiSan stakeholders, their roles and responsibilities

1): The water company

2); Detailed data will be collected on all toilets built and assembled

3): The Bill & Melinda Gates Foundation and the German Development Bank







No	No. 3: Key objectives of the SafiSan Programme		
No.	Main Goals of the SafiSan Programme	Explanation:	
1	 The key objective of the SafiSan Programme is: ⇒ To support and promote improved access to basic sanitation in urban low income areas through the sale of the incentivised SafiSan toilet to landlords and house owners 	 The main goal of the SafiSan Programme is not just to sell the SafiSan toilet, but also to encourage their correct use and maintenance. This can be promoted through use of: ⇒ SafiSan toilet user instruction posters ⇒ SafiSan toilet maintenance manual 	
2	To support and promote good hand wash- ing and hygiene practices to the target ben- eficiaries and the general public	Hand washing posters and manuals prepared by the SafiSan pro- gramme should contribute to good hand washing and hygiene prac- tises among the target beneficiaries (landlords, house owners, tenants, school children and the general public)	

NOW THAT I HAVE THIS MANUAL ON HOW TO USE AND MAINTAIN THIS TOILET, I WILL MAKE GOOD USE OF IT





Social Animators Handbook






What is social marketing? No. 4:

According to Wikipedia:

"Social marketing is the systematic application of marketing, along with other concepts and techniques, to achieve specific behavioural goals for a social good. Social marketing can be applied to promote merit goods, or to make a society avoid demerit goods and thus promote society's wellbeing as a whole. Examples of social marketing include the use of campaigns to encourage people use seat belts, follow speed limits, or not to smoke in public.

Social marketing uses the benefits of doing social good to secure and maintain customer engagement. In social marketing the distinguishing feature is therefore its "primary focus on social good, and it is not a secondary outcome. Not all public sector and not-for-profit marketing is social marketing." (Source Wikipedia, search; "social marketing")







No. 5: The 6 key social marketing messages

What are the six (6) key messages you as a Social Animator should communicate to your target audience:

- 1. Access to adequate sanitation is a human right
- 2. The benefits of improved sanitation
- 3. The advantages of the SafiSan toilets
- 4. The importance of decentralised treatment (if applicable)
- 5. The importance of hand washing especially after visiting the toilet to kill germs and reduce the risk of diseases
- 6. The importance of keeping toilets clean and in good condition



Social Animators Handbook





No.	Marketing	Explanation:
1	SafiSan Programme will market two major components:	Demand creation is the main aim of social <u>marketing</u> . Social marketing techniques are used to creating demand for <u>SafiSan toilets</u>
	Improved access to basic sani-	The social marketing offers a staged, customer-focused approach, converting assessed user needs into demand and then providing the means of satisfying the demand.
	tation through the sale of the partly incentivised <u>SafiSan toi-</u>	When designing a social marketing approach & strategy the following issues have to be considered:
	let	⇒ How many households have inadequate sanitation facilities (potential demand)?
	(Target group to invest in im- proved sanitation)	⇒ The SafiSan approach recognises that sanitation investments are determined by decisions at household and plot level (i.e. the landlord or landlady). Therefore, it is important to assess and respond to the sanitation needs as expressed by residents of low income areas
		Sanitation, along with good hygiene, acts as a fundamental 'primary barrier' to prevent faecal matter, the source of most diarrheal pathogens, from spreading in the environment & causing diseases
		Note: It is as important to enable people to change their hygiene behaviour, as it is to provide improved facilities. Practices, which stop faecal material contaminating the domestic environment, are vital, especially for children and the general public
2	Promote good hand washing and hygiene practices to the target beneficiaries and the general public	The priorities in SafiSan marketing for behaviour-change will include <u>hand washing with</u> <u>soap</u> after stool contact and the safe disposal of stools." According to Almedom et al (1997), Hand washing with soap and water after contact with faecal material can reduce diarrhoeal diseases by 35 per cent or more and using a clean pit latrine and disposing or children's faeces in a pit latrine can reduce diarrhoea incidence by 36% or more"
		Note:
		"The provision of safe sanitation facilities will only improve people's health if the sani- tation facilities are well maintained and people have good personal hygiene. A latrine provides the primary barrier against the spread of faecal matter. A dirty latrine easily breaches this barrier if hand washing after use does not become normal practice. Pro-

motion of safer practices will best be achieved by new, promotional community based, social marketing approaches that seek out and use the messages that will motivate change. These must be established and used as the starting point to inspire behavioural change." (Almedom et. al., 1997)


Social Animators Handbook





No. 7a: Target groups (1)

- ⇒ When designing messages and marketing or sensitisation programmes it is important to <u>segment the target audience</u>: Men, women, the elderly, teenagers, gang members, landlords and tenants may respond differently to particular approaches
- ⇒ Boffin rightly argues that there is no such thing as selling to the general public, not even when it comes to water or sanitation (Boffin 2001: 58)
- ⇒ Specific methods and techniques should therefore be chosen or developed for specific audiences groups or categories within the low income urban areas
- ⇒ In order to reach all members of the overall target audience the residents of the urban low income areas of Kenya the social marketing mix and the technical designs (i.e. the toilets) will include elements which have been designed to reach specific categories within the target audience; categories such as women, Muslim women, the youth, etc.



IT'S PERFECT, ONLY THAT I HAVE A PROBLEM CLIMBING THE STAIRS, IS THERE A WAY YOU CAN ADD A LIFT ON IT?

Social Animators Handbook





No.	No. 7b: Target groups (2)					
Plot le	evel social marketing; Who should atte	end the sessions?				
No.	Plot-level meetings/plots or households	Explanation:				
1	House owners and other members of the households	At the household level, the family members and house-owners are targeted and, therefore, invited to attend SafiSan activities				
		Messages: The advantages of investing in improved sanitation and the benefits of adopting good hand washing and hygiene practices				
		⇒ Especially the heads of households should be invited to SafiSan activities				
2	Landlords	Landlords should be approached and invited to attend the SafiSan meetings an encouraged to invest in improved sanitation				
		Training sessions on toilet maintenance and usage				
3	Tenants	Tenants are invited to attend all activities taking place at the level of their plot (marketing, training on use and maintenance)				
		⇒ Tenants are also invited to attend activities at area level (e.g. <i>Baraza</i> Shows)				
4	Schoolchildren	Schoolchildren attending schools should benefit from the outputs of the SafiSan school programme (posters, comic books etc.)				







No.	8: Social marketing techniques, activities & locations					
No.	Social marketing techniques, activities & locations					
1	Using the Ps of social marketing:					
	As in commercial marketing, the 'four Ps' are the basic characteristics of the social marketing approach. A clear and well-researched background to define each of these characteristics is essential for the success of social marketing:					
	⇒ Product:					
	The Social Animator should promote the sale of the SafiSan toilet. What is the product, its attributes(affordable, is durable, termite proof, easy to maintain and clean) form and presentation in terms of packaging and characteristics and benefits to the consumer					
	⇒ Price:					
	This accounts for both direct and indirect costs and perceptions of benefits: The Social Animators should make the (<u>SafiSan toilet</u>) product worth getting					
	⇒ Place:					
	Where will the product be available to consumers, including where it is displayed or demonstrated					
	⇒ Promotion:					
	This component is about how the consumers will know the product exists, its benefits, costs and where and how to get it. Promo- tional activities will be done during various events ranging from mass media announcements (including TV and radio talk shows), putting up banners, SafiSan Mini Fairs and <i>Baraza</i> Shows, social marketing sessions at plot level, etc.					
2	Social marketing activities:					
	➡ Macro level: Awareness campaigns using the national, regional and local media					
	Middle level: Awareness & sensitisation programmes at town and area level (e.g. banners, barazas, SafiSan Mini Fairs, SafiSan Baraza Shows, demonstration toilets)					
	Micro level: Sensitisation and marketing at plot and household level, targeting landlords, landladies, tenants & householders					
3	Key social marketing locations:					
	➡ Community social halls, schools, churches, markets, low income residential areas					
	Chiefs Camp, health centres, roadsides					
	⇒ Plots and yards					







No. 9a: Awareness creation & social marketing within SafiSan projects

Components of a SafiSan project

The Social Animator does not perform his or her duties in isolation. The work of the Social Animator is part of the larger SafiSan Programme and of a specific SafiSan project implemented by a Water Service Provider (WSP)

The SafiSan Programme and each SafiSan project has technical financial and social components:

- Technical: The designs, assembly, construction, use, maintenance, repair and emptying of toilets as well as the design, construction, operation, maintenance and repair of decentralised treatment facilities. Also the training of toilet users, local artisans, manual emptiers and WSP staff should to a large extent be seen as being part of the technical component of SafiSan
- ➡ Financial: Disbursements made by the Water Services Trust Fund to the WSPs, subsidies paid to local artisans, accounting for funds, etc.
- Social: Awareness creation, social marketing activities, sensitisation of school children, training and the emphasis on hygiene practise such as hand washing. Sensitization on the use of the DTF especially in the WSPs where the DTF has been constructed

All activities mentioned have their place within a SafiSan project and within the sanitation value chain!



Social Animators Handbook





No. 9b: Awareness creation & social marketing within SafiSan projects

The work of a Social Animator

As a Social Animator you are, together with others (e.g. the other members of the Project Task Team), responsible for the proper <u>or-</u> <u>ganisation</u> and <u>implementation</u> of the following key **awareness creation** and **social marketing** activities:

- 1. Community awareness creation and mobilisation
- 2. Public meetings (barazas) and SafiSan Baraza Shows
- 3. Involving local opinion leaders
- 4. SafiSan mini fairs
- 5. Household and plot-level social marketing sessions
- 6. Data collection and data transfer to the Water Service Provider (WSP)

As a Social Animator you are expected to promote the SafiSan Programme and to sell its products



Social Animators Handbook





No. 9c: Awareness creation & social marketing within SafiSan projects

The SafiSan Project Task Team

Within the SafiSan project the Social Animator will be part of a team; The **Project Task Team**. This team, which is established by the WSP (if necessary assisted by the <u>County Resident Monitors</u> of the WSTF), usually consists of the following stakeholders:

- ⇒ Relevant WSP staff
- ⇒ The County Resident Monitors of the Water Services Trust Fund

⇒ The Social Animators

- ⇒ Representatives of the local artisans involved in the project
- ⇒ Representatives of manual emptiers involved in the project
- ⇒ The Public Health Officer (PHO)
- ⇒ The Area Chief and/or County representatives
- ⇒ Opinion leaders
- ⇒ Residents of the project (target) areas

Responsibilities of the SafiSan Project Task Team

The Project Task Team is responsible for the following activities:

- ⇒ Preparation of the detailed project work plan
- \Rightarrow Implementation of the project
- ⇒ Coordination of technical works and social activities (awareness creation & social marketing)
- ⇒ Progress monitoring
- Reporting on progress (The Project Task Team reports to the management of the WSP. The WSP and the County Resident Monitors have the contractual obligation to report to the WSTF)
- ⇒ Reporting on any irregularities



Social Animators Handbook





No. 9d: Awareness creation & social marketing within SafiSan projects

From awareness creation to social marketing

All awareness creation and social marketing activities, therefore, are part of the SafiSan Programme. If we consider the social component of a SafiSan project we should conclude that:

- There is need to coordinate the social (community and plot level) activities with the technical and financial component. For example, it would be unwise to start marketing toilets if there are no trained artisans who can construct them or if there are no funds available for subsidies.
- Awareness creation at national, town or area level should precede the social marketing of toilets at plot and household level. It is not very efficient and effective to market toilets at the level of plots and households <u>before</u> the residents of a town or area are informed about the SafiSan Programme and its scope.

Within the framework of the SafiSan Programme moving from awareness creation to social marketing, therefore, means descending from macro-level to middle-level down to micro level. For each of these levels the SafiSan Programme has developed the necessary procedures, techniques and tools

Within a SafiSan project the Social Animator:

- ⇒ Needs to be aware what is happening at macro- and middle-level
- ⇒ Participates in the organisation and implementation of a number of middle-level activities (e.g. town and area level) such as SafiSan Baraza Shows and SafiSan Mini Fairs
- ⇒ Is responsible for the social marketing at plot and household level



Social Animators Handbook





The Awareness & Social Marketing Programme

The table below provides an example of a SafiSan project awareness & social marketing programme. This programme is part of the overall SafiSan project work plan (implementation programme).

No. 10a: SafiSan Programme for awareness and social marketing activities (1)

Activity		Duration	Message(s)	Man- days
		(in days)		
1	Initial discussions between the Water Service Provid- er, County Resident Moni- tor, Social Animators and other task team members	1.5 days	 ⇒ 1st Meeting: Between the Social Animator, County Resident Monitor, Water Service Provider and other Project Task Team members ⇒ To identify and create the Project Task Team ⇒ To define the scope of the area and resources ⇒ To discuss time input of the various participants 	0.5 day
			 ➡ To develop a joint work plan for mobilisation activities ➡ Introduce the programme to area residents. 	0.5 day
	0		⇒ Define roles and responsibilities	
	5 0		2 rd Meeting: Community opinion leaders (religious leaders, County representatives, Public Health Officer, local authority, women and youth representatives)	0.5 day
			⇒ To introduce the SafiSan Programme and its activities	
			To inform the opinion leaders on project area coverage and scope of activities to be carried out by the SafiSan Programme.	
			To explain their participation in mobilisation activities and programme promotion to enhance demand for improved sanitation	
			⇒ 3 rd Meeting: Forming mobilisation working groups (<u>Voluntee</u> r residents sanitation mobilisation units, Community Health Extension Workers(CHEWs)	
		<	Briefing mobilisation residents working groups on mobilisation:	~
			⇒ Procedures	
			⇒ Strategies	



Social Animators Handbook





Activity		Duration Message(s)		Man- days	
2	2 Public announcement (radio message, posters, billboard, banner & mega- phone announcements)		 ⇒ Use Local Radio to announce the SafiSan Programme, its area based activities and the planned baraza ⇒ Distributing posters, brochures and flyers to create awareness about the SafiSan Programme. 	0.5 day	
			 Megaphone messages announcing public <i>baraza</i> meetings Main message: To create awareness on the whole range of the SafiSan Programme and subsequent activities that will be carried out e.g. public <i>baraza</i>, door to door promotion of <u>improved sanitation</u> and 	0.5 day	
3	SafiSan Baraza Show	1.0 day	hand washing, technical design options, and financing arrangements available to customers ⇒ Use baraza programme in Social Animators Handbook to run the baraza	These are pro-	
			 ➡ <u>Household to household</u>, <u>plot to plot</u> (<i>door-to-door</i>) visits and <u>registration</u> of potential customers of the SafiSan toilet by social animators ➡ Demonstrations, using the scale model, of the benefits of the SafiSan toilet to the customers/ members of the public attending the <i>baraza</i> 	gressive activities	
			Note : Public baraza takes 0.5 day and door to door visits 1.0 day the two activities will run simultaneously in one day		
4	Door-to-door visits (at plot and household level) to market the SafiSan prod- ucts (e.g. the SafiSan toi- let)	1.0 day	 ⇒ Visiting plot and household owners to promote the SafiSan toilet ⇒ Carrying out demonstrations to the customers using the scale model on the attributes and benefits of the SafiSan toilet. ⇒ Registration of new and potential customers of the SafiSan toilet. 	These are pro- gressive activities on a day-to-day basis as may be appropriate	
			 Registration of new and potential customers of the sansan tollet. Directing customers to the area Water Service Provider (WSP) where they will pay or make <u>deposits</u> for the new toilet. 		
			Reporting progress to the Water Service Provider (WSP)		







No.	No. 11: Key roles of the Social Animators					
No.	Role of Social Animator	Explanation:				
1	 Key role of the Social Animator: (1) <u>Creating demand for improved sanitation</u> and (2) <u>Promoting good hand washing and hygiene practices</u> 	This is the key role of the Social Animators: This activity is all about making sure residents of urban low income areas get to know the_different SafiSan toilets , their benefits and advantages, their costs and where and how to get one!				
	Other responsibilities of the Social Animator which w	vill help him/her to achieve his key role:				
2	 ⇒ Assessing community <u>sanitation needs &</u> <u>challenges</u> resulting in an <u>area-based advice</u> with regard to the <u>choice of toilets</u> to be mar- keted and <u>social marketing</u> (how to best sell these toilets) ⇒ <u>Meeting</u> the community/residents in order to better understand & discuss their sanita- tion problems 	 ⇒ What are the main sanitation challenges residents face? ⇒ Are landlords unwilling to invest in good toilets? Are soil conditions bad? Is the water table too high? Is there simply no space for a good toilet? Are people simply not interested? ⇒ Consumer-orientation is fundamental to social marketing and demands that social programmes respond to people's perceptions, opinions and aspirations 				
3	Identify sanitation-related capacity gaps within the community	Before and after <u>sale training</u> Customers should be taken through the <u>attributes</u> of the SafiSan toilets and their <u>benefit</u> and taught how to <u>use and maintain</u> the toilet for maxi- mum health benefits				
4	Encouraging the community (the residents) to <u>participate</u> in the SafiSan Programme and activi- ties	Participation in SafiSan activities is likely to result in higher toilet sales and in improved hygiene practices				







No.	Role of the Social Animators	Explanation:
1	Become a member of the Project Task Team and participate in the preparation of the overall work plan (programme)	 Social Animators perform an important role within the SafiSan Programme Without awareness creation and social marketing of SafiSan products the programme is unlikely to be successful
2	Participate in SafiSan planning meetings	Planning meetings for specific activities such as the plot & household visits, the SafiSan Mini Fairs and the SafiSan Baraza Shows
3	Organise public meetings	This includes inviting all relevant stakeholders to SafiSan public meetings (e.g. SafiSan Mini Fairs and <i>Baraza</i> Shows)
4	Run the SafiSan demonstration toilet & sanita- tion tent during SafiSan <i>Baraza</i> Shows and Mini Fairs	For example, the Social Animators will be responsible for ensuring that the tent has all the information materials required and that any potential customer making inquiries is attended to
5	Assist in creating awareness about the SafiSan Programme	Put emphasis on what the SafiSan Programme is all about and marketing the SafiSan toilets- the attributes and the benefits
6	Invite opinion leaders to SafiSan Programme activities in consultation with the Project Task Team	Inviting all stakeholders to SafiSan Programme meetings
7	Facilitate discussion forums for opinion leaders and initiating a community mobilization process on the SafiSan Programme and activities with reference to promotional activities to improve sales of the SafiSan Toilet	Promoting all SafiSan activities and the sale of SafiSan toilets







8	Collect data on project areas and on (potential) customers	 ⇒ Assess the current sanitation situation ⇒ Assess demand for SafiSan toilets
9	Carry out the announcements (e.g. using a megaphone)	Create awareness about the social marketing activities the SafiSan Programme is planning. For example <i>barazas</i> and door to door visits
10	Carry out the plot & households vis- its programme & participate in the implementation of the town and ar- ea-level activities	Town and area-level activities such as the SafiSan Mini Fairs and the SafiSan <i>Baraza</i> Shows
11	Market the SafiSan products (e.g. the toilets, hand washing facilities, lami- nated posters, etc.) This is the main role of the Social Animators!	 ⇒ Sensitizing the residents on the importance of accessing adequate and improved sanitation with regard to the constitution, health benefits, etc. ⇒ Emphasize the need, for landlords, landladies and householders, to invest in improved sanitation ⇒ Convince residents by explaining the attributes of the SafiSan toilets and the (public health and environmental) advantages of the SafiSan sanitation value chain
12	Register potential and new custom- ers	For example, residents willing and able to buy a SafiSan toilet can register them- selves immediately after a plot visit or a baraza
13	Capacity building and training	Offering supportive and appropriate trainings/information (advice) to <u>customers</u> be- fore and after sale of the SafiSan toilet
14	Report challenges faced and making suggestions	 ⇒ The Social Animators are also expected to contribute to the improvement of the SafiSan Programme ⇒ Social Animators will acquire a detailed knowledge with regard to the localities they work in and with regard to the social marketing programme, its effectiveness and efficiency

Note: Keeping the toilet clean and maintaining it is central to the SafiSan Programme







No.	12c: Other activities performed	by the Social Animators
15	Being the SafiSan Programme <u>agents</u> in the urban low income areas (LIAs)	 The Social Animators will spend most of their time in the low income areas promoting improved sanitation (e.g. organising public meetings at area level and carrying out door-to-door visits) The Social Animator is the link between the SafiSan customers and the Water Service Providers
16	Carrying out toilet site selections	Helping SafiSan customers to <u>select sites</u> for the construction of their new SafiSan toilet within their yard (plot)
17	Collecting data	The Social Animator is responsible for collecting data on the plots that he/she has visited Special app and procedures have been developed by the SafiSan Pro- gramme For example, the Social Animator is responsible for taking the GPS read- ings and pictures of the new toilets and hand this information over to the Water Service Provider (WSP)
18	Reporting	 ⇒ Submit data on <u>progress</u> at regular intervals to the Water Service Provider (WSP) ⇒ Information will also be communicated to the Water Services Trust Fund in order to update the MajiData sanitation layer







List of Acronyms

BCC:	Behaviour Change Communication
BMGF:	Bill and Melinda Gates Foundation
CBO:	Community-Based Organisation
CHEW:	Community Health Extension Workers
CuAD:	Customer-Aided Design
CSA:	Customer Service Assistant
DC:	District Commissioner
DTF:	Decentralised Treatment Facility
DEWATS:	Decentralized Wastewater Treatment Systems
EcoSan:	Ecological Sanitation
FBO:	Faith-Based Organisation
GPS:	Global positioning system
KAP:	Knowledge-Attitude-Practice
KfW:	German Development Bank
KSh:	Kenyan Shilling
LIA:	Low income area
MP:	Member of Parliament
NGO:	Non-Governmental Organization
PCI:	Post Construction Incentive
PHO:	Public Health Officer
PPR:	Polypropylene Random

	TV:	Televisio	on		
	UDDT:	Urine Di	iverting Dry Toilet		
	WSP:	Water S	ervice Provider		
	WSTF:	Water S	ervices Trust Fund		
Ú,				. •	0
	Social A	nimators Handbook			



REFERENCES

- 1. Almedom, A., Blumenthal, U., and Manderson, L. (1997) *Hygiene Evaluation Procedures: Approaches and methods for assessing water- and sanitation-related hygiene practices,* International Nutrition Foundation for Developing Countries.
- 2. Isabella M. Chaney, (2001) "Opinion leaders as a segment for marketing communications", Marketing Intelligence & Planning, Vol. 19 Iss: 5, pp.302 – 308.
- 3. Kenya Gazette Supplement No. 55 (*The Constitution of Kenya, 2010*), Chapter 4-The Bill of Rights, Part 1, Section 43, page 32.
- 4. *The Public Health Act, Chapter 242-Revised Edition 1986* (1972) Printed and Published by the Government Printer Nairobi, page 49.
- 5. Vision 2030 The National Economic and Social Council of Kenya (NESC) Office of the President), page 18.







Appendices

LANDLADY, WE HAVE A RIGHT TO ACCESSIBLE AND ADEQUATE HOUSING, AND TO REASONABLE STANDARDS OF SANITATION

THIS TIME ROUND, CHOLERA MIGHT KILL ME

> WHERE IS RENT! THIS IS MY GROUND!



Social Animators Handbook





Appendix 1: THE CONSTITUTION OF KENYA & SANITATION

This part of the Constitution of Kenya emphasises the rights of all persons to clean and safe water and to reasonable standards of sanitation.

> The Constitution of Kenya, 2010 Published by the National Council for Law Reporting With the Authority of the Attorney General

CHAPTER FOUR—THE BILL OF RIGHTS

Part 1—General Provisions Relating to the Bill of Rights

19. (1) The Bill of Rights is an integral part of Kenya's democratic state and is the framework for social, economic and cultural policies.

(2) The purpose of recognising and protecting human rights and fundamental freedoms is to preserve the dignity of individuals and communities and to promote social justice and the realisation of the potential of all human beings.

(3) The rights and fundamental freedoms in the Bill of Rights—

(a) Belong to each individual and are not granted by the State;

(b) Do not exclude other rights and fundamental freedoms not in the Bill of Rights, but recognised or conferred by law, except to the extent that they are inconsistent with this Chapter; and

(c) Are subject only to the limitations contemplated in this Constitution.

20. (1) The Bill of Rights applies to all law and binds all State organs and all persons.

(2) Every person shall enjoy the rights and fundamental freedoms in the Bill of Rights to the greatest extent consistent with the nature of the right or fundamental freedom.

43. (1) Every person has the right—

(a) To the highest attainable standard of health, which includes the right to health care services, including reproductive health care

(b) To accessible and adequate housing, and to reasonable standards of sanitation;

(c) To be free from hunger, and to have adequate food of acceptable quality;

(d) To clean and safe water in adequate quantities;

(e) To social security; and

(f) To education.

(2) A person shall not be denied emergency medical treatment.

(3) The State shall provide appropriate social security to persons who are unable to support themselves and their dependants.

Source: The Constitution of Kenya, 2010, page 13





Appendix 2: KENYA VISION 2030 & SANITATION



LINK TO SANITATION

Kenya Vision 2030 is the country's new development blueprint covering the period 2008 to 2030. It aims to transform Kenya into a newly industrializing, "middle-income country providing a high quality life to all its citizens by the year 2030". The specific focus on Sanitation is captured in section 5 of the Vision: The social strategy: investing in the people of Kenya, underscores the Government's commitment to improve the overall live hoods of Kenyans through improved sanitation as outlined below in section(5.3) of Vision 2030 pg 18 on Water and Sanitation.

5.3 Water and Sanitation

Kenya is a water scarce country. The economic and social developments anticipated by Vision 2030 will require more high quality water supplies than at present. The country, therefore, aims to conserve water sources and start new ways of harvesting and using rain and underground water. The 2030 vision for water and sanitation is to ensure that improved water and sanitation are available and accessible to all. The goal for 2012 is to increase both access to safe water and sanitation in both rural and urban areas beyond present levels. To promote agricultural productivity, the area under irrigation and drainage will increase from 140,000 to 300,000 hectares. Specific strategies will be introduced to raise the standards of the country's overall water, resource management, storage and harvesting capability. Kenya will rehabilitate her hydro-meteorological data gathering network, construct multipurpose dams (on Nzoia and Nyando Rivers and other smaller dams), and also construct water and sanitation facilities to support industries and a growing urban population (Sic)

Source: (*Vision 2030 -The National Economic and Social Council of Kenya (NESC) Office of the President) pg 18.*







Appendix 3: A RELEVANT SECTION FROM THE PUBLIC HEALTH ACT

CHAPTER 242

PART IX- SANITATION AND HOUSING

- **115** No person shall cause a nuisance or shall suffer to exist on any land or premises owned or occupied by him or of which he is in charge any nuisance or other condition liable to be <u>injurious or dangerous to health</u>.
- 116 It shall be the duty of every local authority to take all lawful, necessary and reasonable practical measures for maintaining its district at all times in a clean and sanitary condition, and for preventing the occurrence therein of, or for remedying or causing to be remedied, any nuisance or condition liable to be injurious or dangerous to health, and to take proceedings at law against any person causing or responsible for the continuance of any such nuisance or condition.
- 117 It shall be the duty of every healthy authority to take all lawful, necessary and reasonably practical measures for preventing or causing to be prevented or remedied all conditions liable to be injurious or dangerous to health arising from erection or occupation of unhealthy dwellings or premises, or the erection of dwellings or premises on unhealthy sites or sites of insufficient extent or from overcrowding, or from the construction, condition or manner of use of any factory or trade premises, and to take proceedings against any person causing or responsible for continuance of any such condition.



Social Animators Handbook





Appendix 4: RELEVANT DEFINITIONS

Water & Sanitation-Related Diseases

DIARRHOEA

Diarrhea (AmE) (or **diarrhoea**) (BrE) (from the <u>Greek</u> $\delta_{L}\dot{\alpha}\rho\rho_{OL}\alpha$, $\delta_{L}\alpha$ *dia* "through" + $\rho\dot{\epsilon}\omega$ *rheo* "flow" meaning "flowing through") is the condition of having three or more loose or liquid <u>bowel movements</u> per day. It is a common cause of death in <u>developing countries</u> and the second most common cause of <u>infant deaths</u> worldwide. The loss of <u>fluids</u> through diarrhea can cause <u>dehydration</u> and <u>electrolyte disturbances</u> such as <u>potassium deficiency</u> or other salt imbalances. (Source: <u>http://en.wikipedia.org/wiki/Diarrhoea</u>)

CHOLERA

Cholera is an infection in the small intestine caused by the bacterium Vibrio cholerae. The main symptoms are watery diarrhea and vomiting. Transmission occurs primarily by drinking water or eating food that has been contaminated by the feces (waste product) of an infected person, including one with no apparent symptoms. The severity of the diarrhea and vomiting can lead to rapid dehydration and electrolyte imbalance, and death in some cases. Worldwide, it affects 3–5 million people and causes 100,000–130,000 deaths a year as of 2010. (Source: http://en.wikipedia.org/wiki/Cholera)

DYSENTRY

Dysentery (formerly known as flux or the bloody flux) is an inflammatory disorder of the intestine, especially of the colon, that results in severe diarrhea containing mucus and/ or blood in the feces with fever, abdominal pain and rectal tenesmus (a feeling of incomplete defecation), caused by any kind of infection. (Source: http://en.wikipedia.org/wiki/Dysentry)

TYPHOID

Typhoid fever, also known simply as typhoid, is a common worldwide bacterial disease, transmitted by the ingestion of food or water contaminated with the faeces of an infected person, which contain the bacterium Salmonella typhi, serotype Typhi. The bacterium which causes typhoid fever may be spread through poor hygiene habits and public sanitation conditions, and sometimes also by flying insects feeding on faeces. (Source: http://en.wikipedia.org/wiki/



HEPATITIS A

Hepatitis A (formerly known as infectious hepatitis) is an acute infectious disease of the liver caused by the hepatitis A virus (HAV), an RNA virus, usually spread by the faecal-oral route; transmitted person-to-person by ingestion of contaminated food or water or through direct contact with an infectious person. Tens of millions of individuals worldwide are estimated to become infected with HAV each year. The time between infection and the appearance of the symptoms (the incubation period) is between two and six weeks and the average incubation period is 28 days. (Source: http://en.wikipedia.org/wiki/Hepatitis_a)





Sanitation

DEWATS

DEWATS stands for "Decentralized Wastewater Treatment Systems". DEWATS represents a technical approach rather than merely a technology package. DEWATS applications are designed to be low-maintenance: most important parts of the system work without technical energy inputs and cannot be switched off intentionally.

ECOSAN

Ecological sanitation, also known as "EcoSan" or "eco-san", are terms coined to describe a form of sanitation that usually involves urine diversion and the recycling of water and nutrients contained within human wastes back into the local environment.

UDDT

A Urine Diverting Dry Toilet (UDDT) is a toilet that operates without water and has a divider so that the user, with little effort can divert the urine away from the faeces. The UDDT toilet is built such that urine is collected and drained from the front area of the toilet, while faeces fall through a large chute (hole) in the back. Depending on the Collection and Storage/Treatment technology that follows, drying material such as lime, ash or earth should be added into the same hole after defecating. Men, as well as women, need to sit while urinating to ensure that the urine is diverted into the correct channel. It is important that the two sections of the toilet are well separated to ensure that a) faeces do not fall into, and clog the urine collection area in the front, and that b) urine does not splash down into the dry area of the toilet.

TREATMENT

Treatment is the process of removing contaminants from wastewater and household sewage, both runoff (effluents), domestic, commercial and institutional. It includes physical, chemical, and biological processes to remove physical, chemical and biological contaminants. Its objective is to produce an environmentally safe fluid waste stream (or treated effluent) and a solid waste (or treated sludge) suitable for disposal or reuse (usually as farm fertilizer). Read more: http://www.businessdictionary.com/definition/wastetreatment.html#ixz2O3mqdZxP



Social Animators Handbook





